

To ensure the safety of workers, the public, and the environment, certain protocols must be followed during wildfire recovery when removing structural ash and debris left from the January Wildfire events. The County is offering two ways for property owners to manage the structural fire debris and ash removal from the wildfire disaster: 1) participate in the Government-Run Debris Removal Program (Program) or 2) elect to opt-out of the Program and obtain a County Fire Debris Removal Permit prior to removing any structural fire debris.

Property owners who choose not to participate in the Program (or are deemed ineligible) will need to 1) submit an Opt-Out Application (forms can be found here: https://recovery.lacounty.gov/) and 2) register with the County's EPIC-LA Permit Portal to obtain a Fire Debris Removal Permit. Property owners and their appropriately licensed online contractors apply can at: https://epicla.lacounty.gov/energov prod/SelfService/#/home. Both the owners and contractors will need to have an EPIC-LA Account. In order to complete the application for a Fire Debris Removal Permit, the applicant will need to upload: 1) proof of opt-out form submittal, 2) proof of Phase 1 clearance (EPA or USACE), and 3) Certified Asbestos Consultant (CAC) report confirming no asbestos present in the waste or Asbestos Abatement Clearance letter prepared by the registered asbestos abatement contractor if abatement was required.

Only Class A or Class B contractors with a Hazardous Substance Removal Certification (HAZ) or contractors with the specific combination of C-21, C-12 with a HAZ certificate issued by the Contractors State License Board (CSLB) may be utilized for the Fire Debris Removal Permit. Please visit the CSLB's Disaster Help Center (<u>https://www.cslb.ca.gov/Media\_Room/Disaster\_Help\_Center/</u>) to find an appropriately licensed contractor. Note, the required Hazardous Substance Removal Certification is different from a HAZWOPER training/certification.

Once the Fire Debris Removal Permit is issued, property owners may need to contact their local building department for any rebuilding permit requirements specific to their jurisdiction.

The structural integrity of concrete and masonry will be adversely affected in fire situations, especially when the structure is completely consumed by the fire. The

properties of the materials may be irreversible altered deeming it unsatisfactory for reuse in supporting a rebuilt structure.

If foundations remain in place, an approval from the Los Angeles County Building and Safety or the City Building Official will be required prior to reusing the foundation as part of the building permit process for new structures.

<u>Note:</u> If appropriate strengths cannot be determined by testing and analyses by the property owner's engineer, the Building Official may require foundations to be removed at the property owners' expense prior to issuing a building permit.

For properties in the Los Angeles County Building and Safety jurisdiction, please refer to the following:

https://dpw.lacounty.gov/bsd/lib/fp/Building/Structural%20and%20Technical/Reuse%20o f%20Existing%20Foundation%20Systems%20in%20a%20Fire%20Damaged%20Struct ure%20(Rev%2002-2025).pdf.

For properties in City jurisdictions, please refer to their respective City requirements.

Questions regarding the Fire Debris Removal Local Program Application, contact Los Angeles County Public Works' Local Program Hotline at (888) 479-7328. For addition fire-related resources, visit recovery.lacounty.gov.

# APPLYING FOR FIRE DEBRIS REMOVAL PERMIT

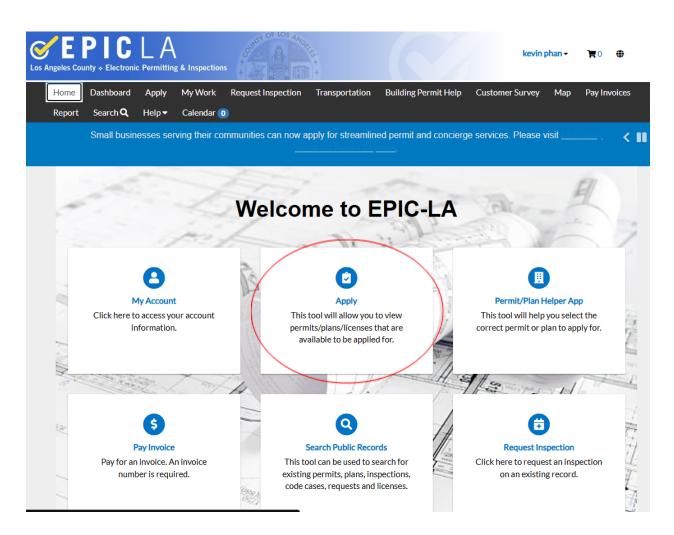
## **APPLICATION PROCESS**

Please have the following documents ready before you begin your Fire Debris Removal Permit application:

- Both the property owner and the HAZ certified contractor have registered with EPIC-LA (see below).
- Confirmation of submittal of the Opt-Out form (PDF copy of the completed form or confirmation email received from <u>FireDebrisPermit@dpw.lacounty.gov</u>). Please note, you don't need to have a "Los Angeles County Acknowledgement" signed copy of your Opt-Out form to proceed with applying.
- Proof of Phase I completion by EPA or USACE.
- Report prepared by a Certified Asbestos Consultant (CAC) (<u>https://www.dir.ca.gov/databases/doshcaccsst/caccsst\_Query\_1.HTML</u>) confirming no asbestos present
  - <u>Note</u>: If asbestos is determined to be present, all asbestos must be abated by a registered asbestos abatement contractor (<u>https://www.dir.ca.gov/Databases/doshacru/acruList.asp</u>).
  - Once abatement has been completed, an Asbestos Abatement Clearance letter prepared by the registered abatement contractor is to be provided certifying the work performed and that all asbestos identified in the CAC report has been removed from the property. For further information about asbestos abatement, please visit South Coast AQMD's Asbestos Demolition & Removal: Addressing Wildfire Debris (<u>https://www.aqmd.gov/home/rules-</u> compliance/compliance/asbestos demolition removal)

compliance/compliance/asbestos-demolition-removal).

**STEP 1:** After logging on to your account, click the "Appy" button.

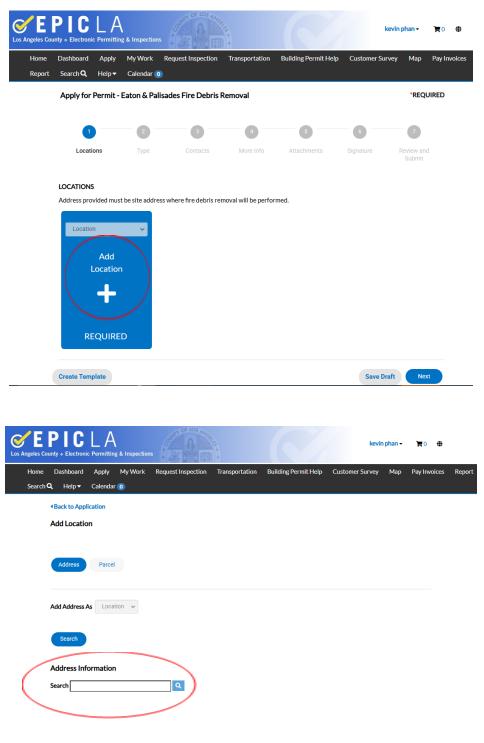


**STEP 2:** Click on "Apply" under Eaton & Palisades Fire Debris Removal, or search "Eaton & Palisades Fire Debris Removal" in the search bar above.

	-	Apply My Work Ielp ▼ Calendar 0	Request Inspection	Transportation	Building Permi	t Help Customer Sur	vey Map Pay	Invoices
Appl	lication	Assistant					Help me cho	ose
Şear	ch for applic	ation names and keyw	ords					۹
	😤 All	년 Trendin	g 🔒 My H	istory			PLANS	
> Show	v Categorie:	5					Show My Templa	tes
Category Name: * County of Los A		Eaton & Palisades Category Name: * County of Los Ange Building Permits	a certified con removal can be asbestos onsit You will be req	r approval to begin tractor. All Asbest egin. A Certified A te is required to be quired to show pro	os must be abated sbestos Consultan	t Report showing no If your application. Inup including site	Apply	
		County Rebuild - Category Name: Regional Planning		emporary Housing	, You may use a rec DU or mobile home	reational vehicle, as temporary housing	Apply	

**STEP 3:** Click the "+" to add the affected property address you are applying for. You can search by property address or by APN. Only search the address number and street name. Omit any "Drive, Lane, Street, Avenue" suffix or city name in the search bar.

### Example: Actual Address: 3741 Malibu Vista Drive, Malibu, CA 90265 Search: 3741 Malibu Vista

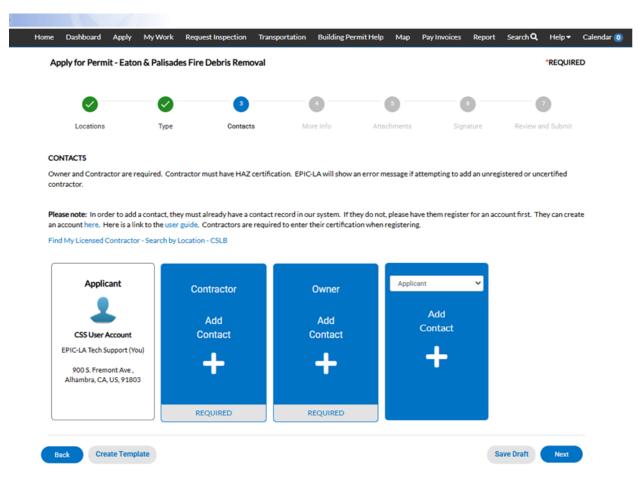


**STEP 4:** Follow the prompt when inputting information. Required fields identified with a red asterisk must be completed to continue.

Cos Angeles County + Electronic		ns + 22 OF LOS AN			kev	in phan - 🏾 🏲
Home Dashboard	Apply MyWork	Request Inspection	Transportation	Building Permit Help	Customer Survey Ma	p Pay Invoices Report
Search <b>Q</b> Help <del>▼</del>	Calendar 🧿					
Apply for Permit - Ea	aton & Palisades Fir	e Debris Removal				*REQUIRED
$\bigcirc$	2	3	4	5	6	7
Locations	Туре	Contacts	More Info	Attachmen	ts Signature	Review and Submit
PERMIT DETAILS Please provide a brief de: wells/water tanks, and ha Do not proceed if you hav	azard trees.		ude, number of four	ndations and structures t	o be removed, septic tanks	, pools, basements,
* Permit Type	Eaton & Palisades Fi	ire Debris Remov 💉				
* Description	Remove 2000 SF hou 1000 SF ADU in rear	use, 2 trees, and				
Back Create Te	mplate					Save Draft Next

**STEP 5:** Please add the appropriate contacts to your permit by clicking the "+" for each required field. You may add additional contacts if needed. Contacts identified on this page will have access to the permit for uploading documents and will receive automated email updates about permit status. Both the property owner and licensed contractor must be registered with EPIC-LA to be added as a contact.

Contractors are required to enter their CSLB license number when registering with EPIC-LA. Their CSLB license number will be used to confirm that they have an active Class A or Class B license with HAZ certification or the specific combination of C-21, C-12 license with a HAZ certification at the time of permit issuance. The program will NOT move forward if attempting to add an unregistered contractor or a contractor without the proper license.



**STEP 6:** Please thoroughly read through all specified prompts and make a selection for each of the acknowledgments required. Then click next to move forward.

Apply for Permit -	Eaton & Palisad	des Fire Debris R	Removal			*REQUIRED
			4	5	6	0
Locations	Туре	Contacts	More Info	Attachments	Signature	Review and Submit
MORE INFO						
Owner Information					Next Se	ection   Top   Main Menu
*Has t	he Opt-Out form b comple				*	
*Ackno	wledge Opt-Out F Comple				~	
Please D	OO NOT proceed w	vith application if the	e Opt-Out form ha	s NOT been complete	d.	
-6	Property Owner N	ame				
	Property Owner E Add					
Ρ	roperty Owner Ph Num					

**STEP 7:** Click the "+" to upload the following required documents:

- Confirmation of submitted Opt-Out form (PDF copy of the completed form or confirmation email received from <u>Opt-Out@dpw.lacounty.gov</u>).
- Proof of Phase I completion (EPA or USACE).
- Certified Asbestos Consultant (CAC) report confirming no asbestos present at the property.

os Angeles County + Electroni		tions	115 + +				kevin phan <del>-</del>	<b>¥</b> 0	٠
Home Dashboard Help▼ Calendar 0	Apply My Worl	k Request Inspection	Transportation	Building Permit H	elp Customer Sur	vey Map	Pay Invoices	Repor	rt Se
Apply for Permit	- Eaton & Palisad	les Fire Debris Remova	al					*REQ	UIRED
					5	6		7	
Locations	Туре	Contacts	More	Info At	tachments	Signature	Review	and Sub	mit
Approved C Application Add Attac	n Form	Certified Asbestos Consultant Report Add Attachment		pe ~					
	g, jpeg, gif, S	Supported: .jpg, .png, .jpeg, .gif, .tiff, .xls, .xlsx, .text, .zip, .dxf,	.tiff, .xls, .x	.jpg, .png, .jpeg, .gif, dsx, .text, .zip, .dxf, csv, .rtf, .txt, .mp4,					
Supported: .jpg, .pn; .tiff, .xls, .xlsx, .text .dwf, .dwfx, .csv, .rtf		.dwf, .dwfx, .csv, .rtf, .txt, .mp4,							
		.tiff, .xls, .xlsx, .text, .zip, .dxf,	.tiff, .xls, .x	dsx, .text, .zip, .dxf,					

pply for Permit - Eato	on & Palisades Fire	e Debris Removal				*REQUIR
<b>Ø</b>					6	
Locations	Туре	Contacts	More Info	Attachments	Signature	Review and Submit
NATURE						
ease type your name as	consent to electronica	ally sign this application.				
ble Type Signature						
$\bigcirc$						
vin phan bruary, 12 2025						
X Dra	w Sian	ature H	lere			
X Dra	w Sign	nature I	lere			
X Dra	w Sign	ature H	lere	-		
X Dra	w Sign	ature H	lere	-		
	w Sign	ature H	lere	-		
	w Sign	ature I	lere	-		

**STEP 8:** Please type your name to apply an electronic signature to the application.

**STEP 9:** Review your application data to verify that all information is accurate, then click submit. Fire Debris Removal activities may begin upon proper notification to Public Works.

S Angeles County 4		g & Inspection						kevin phan <del>-</del>	<b>) (</b>	
	shboard Apply lendar (0)	My Work	Request Inspection	Transportation	Building Permit	Help Custo	mer Survey M	ap Pay Invoices	s Report :	Search
Apply for	Permit - Eaton &	Palisades I	Fire Debris Remova	I					*REQUIRE	D
•	<b>&gt;</b>			C.			0		7	
Loc	ations	Туре	Contacts	More	Info	Attachments	Signatu	re Review	w and Submit	
									Submit	I
Locations	Location		3741 Mal	ibu Vista Drive Ma	alibu, CA 90265					
	Parcel Number		4443004	038						
Basic Info										
	Туре		Eaton & P	alisades Fire Debr	ris Removal					
	Description		test							
	Applied Date		02/12/20	25						
Contacts										
	Applicant		kevin pha	n						
				ublic Works						
			900 S Fre	mont Ave , Alhamt	bra, CA, , 91754					

**STEP 10:** To check the status of your application, look at the "Status" field when accessing your application on EPIC-LA. For proof of approval, go to the "Attachments" tab and look for "PW – Fire Debris Removal Permit".

Cos Angeles County + Electronic Permitting & Inspect Home Dashboard Appl		tion Transportation	Building Permit Help	p Map PayInvoices Report	jonathan Rinella <del>-</del> Search <b>Q</b> Help <del>-</del>	😭 🕀
Permit Number: FDR2					F	2
A hold currently ex	ists on this permit.					
Permit Details   Tab Elemer	nts   Main Menu					
Туре:	Eaton & Palisades Fire Debris Removal	Status:	Issued	Project Name:		^
Applied Date:	03/02/2025	Issue Date:	03/02/2025			
District:		Assigned To:	PW, Fire Debris	Expire Date:	03/02/2026	
Finalized Date: Description:		TEST TEST TEST TEST	T TEST TEST			
Summary Locations	Fees Inspections	Attachments Contacts	Sub-Records	Holds  More Info		
Progress		Workflow		Available	e Actions	
	Completed	ertified Asbestos Report (C Approved Opt-out Applicati		Request Inspection     PW - Permit - Debris R	emoval Ins	
Summary Locations Fees Attachments   Next Tab   Permit Details   Attachments	Inspections (Attachments Main Menu	Contacts Sub-Rec	cords Holds ()	More Info	Needs Action 🗸	
PW - Fire Debris Removal Permit.pdf	TEST CAC REPORT,pdf	TEST OPT.pdf	e •	TEST EPA PHASE I.pdf		
Size: 137.94 KB Uptooded: 03/02/2025	Size: 15.01 KB Uploaded: 03/02/2025	Size: 14.91 KE Uploaded: 03/02/2		Size: 14.68 KB Uploaded: 03/02/2025		
Notes: Auto attached by system	Notes: 3. Certified Asbestos Consultant Report (CAC)	Notes: 2. Confirmation Out Form	n of Opt-	lotes: 1. Proof of Phase 1 or Equivalent		
Select Type						
Add Attachment						
Supported: jpeg, gif, .ttfr,doc, doc, xks, xlss, text, .zip, dxf, dwf, dwfx, pdf, rtf, t						
					Submit	

# **CLOSING OUT FIRE DEBRIS REMOVAL PERMIT**

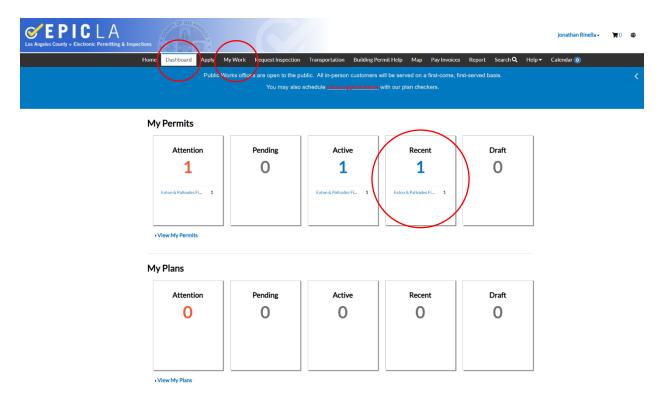
## **CLOSE OUT PROCESS:**

Once fire debris removal activities are completed, please have the following documents ready for upload:

- Site photos of the completed site.
- Weight tickets and disposal documents from a certified landfill or recycling facility.
- Hazardous Waste Manifest(s) if applicable.

## Note, failure to provide adequate Post Debris Removal Documentation may result in significant delays in issuance of Final Fire Debris Removal Permit Closure.

**STEP 1:** Log onto EPIC-LA and go to the Dashboard tab or the My Work tab and locate the Eaton & Palisades Fire Debris Removal application.



**STEP 2:** Go to the Attachments tab. Click the "+" to add all post fire debris removal documentation.

geles County + Electronic Permitting & Inspe	ections			jonathan Rinella - 🛛 🗮 o 🖷
	pply MyWork Request Inspect	tion Transportation Building Perm	nit Help Map Pay Invoices Repo	rt Search Q, Help ▼ Calendar ()
Permit Number: FDF	2025000105			
A hold currently	exists on this permit.			
Permit Details   Tab Elen	ients   Main Menu			
Тур	e: Eaton & Palisades Fire Debris Removal	Status: Issued	Project Name	· ^
Applied Date	te: 03/02/2025	Issue Date: 03/02/202	5	
Distri	ct: SD-3	Assigned To: PW, Fire De	bris Expire Date	c 03/02/2026
Finalized Dat				
Descriptio	In: TEST TEST TEST TEST TEST TEST TEST TES	EST TEST TEST TEST TEST TEST		
Summary Location	ns Fees Inspections	Attachments Contacts Sub-Recc	rds Holds I More Info	
Progres	55	Workflow	Availab	le Actions
	Completed	rtified Asbestos Report (CAC) pproved Opt-out Application Received	Request Inspection     PW - Permit - Debris	
	Completed	pproved Opt-out Application Received		
Attachments   Next Tab   Permit Detail	s   Main Menu			
Attachments	· 		Sori	Needs Action
	<u></u>	<b>~</b>	Sort	Needs Action
Attachments	TEST CAC REPORT pdf	TEST OPT.pdf	Sort	Needs Action
Attachments	TEST CAC REPORT pdf Size: 15.01 KB	Size: 14.91 KB	TEST EPA PHASE Lodf Size: 14.68 KB	Needs Action
Attachments	TEST CAC REPORT pdf Size: 15.01 KB Uploaded: 03/02/2025 Notes: 3.Certified Abbettos	Size: 14.91 KB Uploaded: 03/02/2025 Notes: 2. Confirmation of Opt-	TEST EPA PHASE Lpdf Size: 14.68 KB Uploaded: 03/02/2025 Notes: 1. Proof of Phase 1 or	Needs Action
Attachments	TEST CAC REPORT pdf Size: 15.01 KB Uploaded: 03/02/2025	Size: 14.91 KB Uploaded: 03/02/2025	TEST EPA PHASE Lpdf Size: 14.68 KB Uploaded: 03/02/2025	Needs Action
Attachments	TEST CAC REPORT pdf Size: 15.01 KB Uploaded: 03/02/2025 Notes: 3.Certified Abbettos	Size: 14.91 KB Uploaded: 03/02/2025 Notes: 2. Confirmation of Opt-	TEST EPA PHASE Lpdf Size: 14.68 KB Uploaded: 03/02/2025 Notes: 1. Proof of Phase 1 or	Needs Action

Once all documents have been uploaded, contact the County at <u>FireDebrisPermit@dpw.lacounty.gov</u> to notify staff that all post debris removal documents have been uploaded for review. Please be sure to include the property address, FDR permit number, and clearly state that all documentation has been uploaded to EPIC-LA. Once review has been completed, Final Fire Debris Removal Permit Closure will be provided.