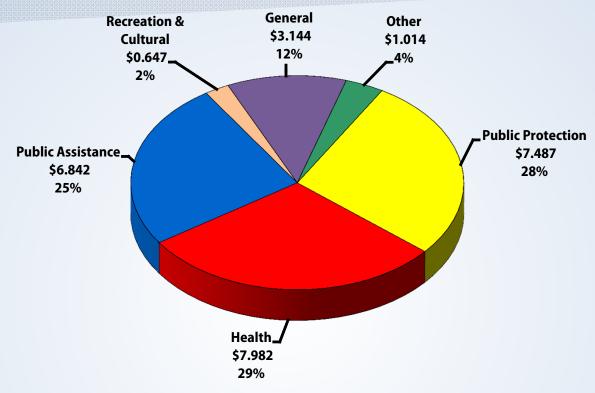


County of Los Angeles

Adopted Budget 2015-16
Charts

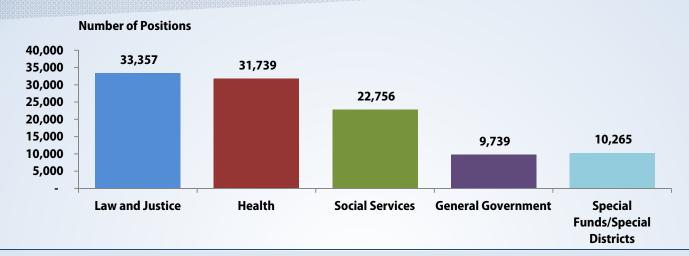
2015-16 Adopted Budget - \$27.116 Billion



	FY 2014-15 Final Adopted	FY 2015-16 Recommended	FY 2015-16 Adopted	Change From	% Change From
Fund (in Billions)	Budget	Budget	Budget	Recommended	Recommended
Total General County	\$20.948	\$21.119	\$21.251	\$0.132	0.6%
Special Funds/Districts	6.193	5.804	5.865	0.061	1.1%
Total Budget	\$27.141	\$26.923	\$27.116	\$0.193	0.7%
Budgeted Positions	105,503	106,807	107,856	1,049	1.0%

Amounts in Billions

2015-16 Adopted Budgeted Positions 107,856



Law and Justice	
Agricultural Commissioner	387
Alternate Public Defender	294
Animal Care and Control	421
Child Support Services	1,579
Consumer Affairs	88
Coroner	224
District Attorney	2,170
Grand Jury	5
Probation - Summary	6,669
Public Defender	1,141
Regional Planning	193
Sheriff - Summary	20,136
Trial Court Operations	50
Total	33,357

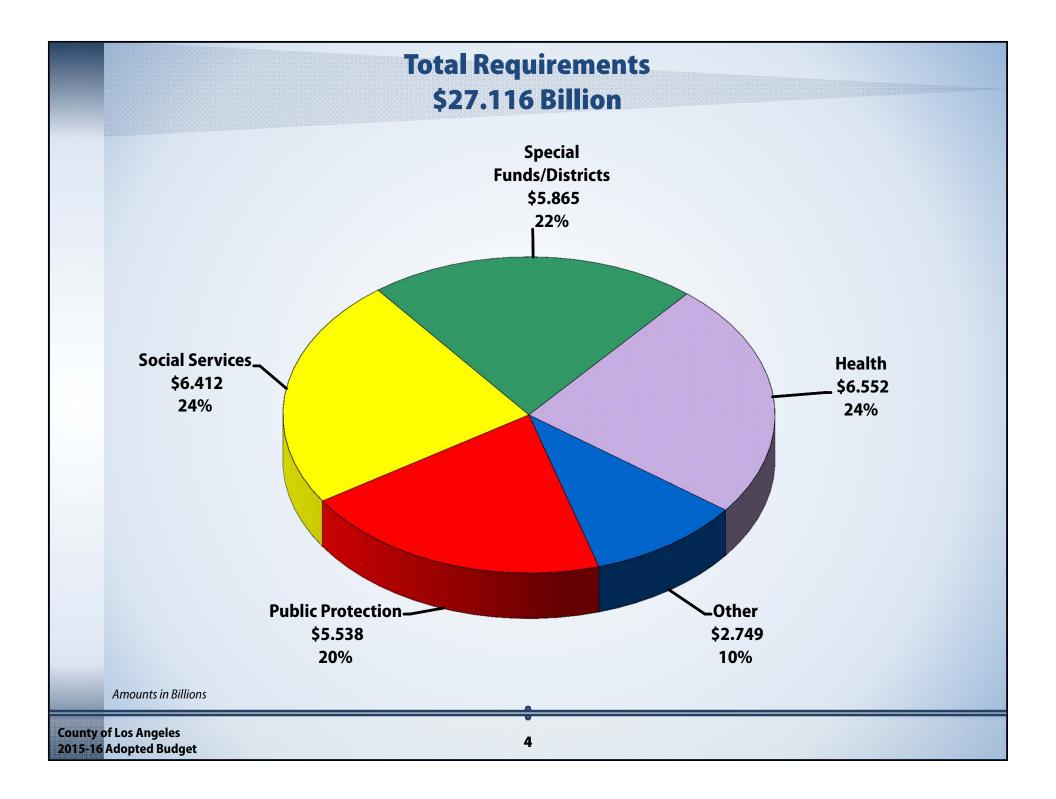
Health		
Health Services	22,020	
Mental Health	5,025	
Public Health - Summary	4,694	
Total	31,739	

	Social Services	
	Children and Family Services	8,393
1	Community and Senior Svs	536
1	Military and Veterans Affairs	37
1	Public Social Services	13,790
	Total	22,756

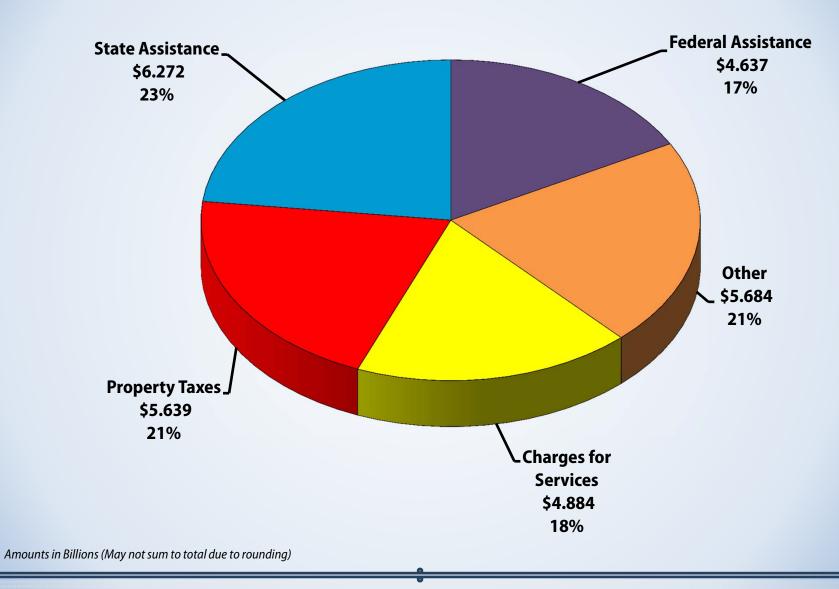
Contorui Coverninon	`
Assessor	1,446
Auditor-Controller	619
Beaches and Harbors	294
Board of Supervisors	406
Chief Executive Officer	538
Chief Information Officer	28
County Counsel	586
Human Resources	376
Internal Services	2,188
Museum of Art	38
Museum of Natural History	16
Parks and Recreation	1,597
Registrar-Recorder/CC	1,078
Treasurer and Tax Collector	529
Total	9,739

General Government

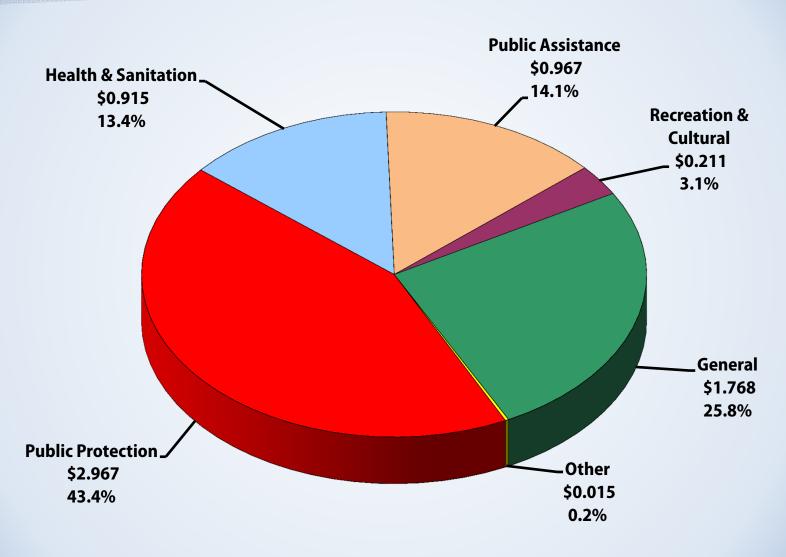
Special Funds/Special Districts		
Fire Department	4,603	
Public Library	1,393	
Public Works Internal Svs Fund	4,269	
Total	10,265	





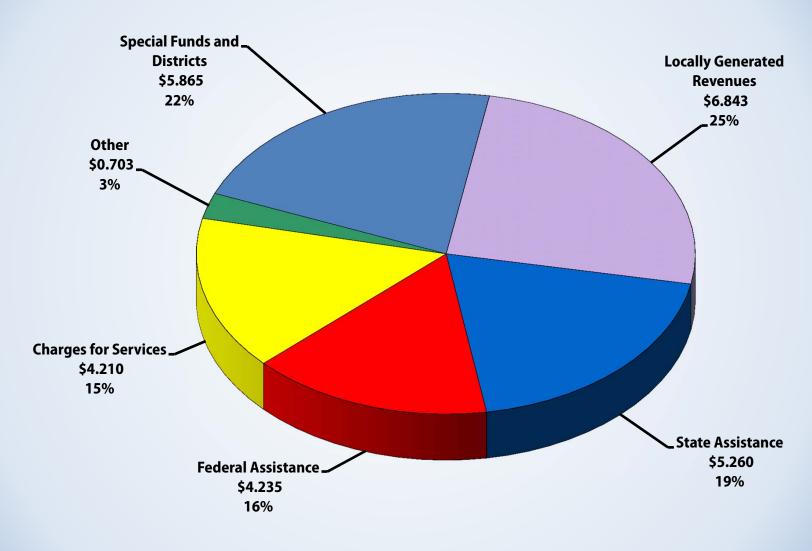


Net County Cost By Function \$6.843 Billion

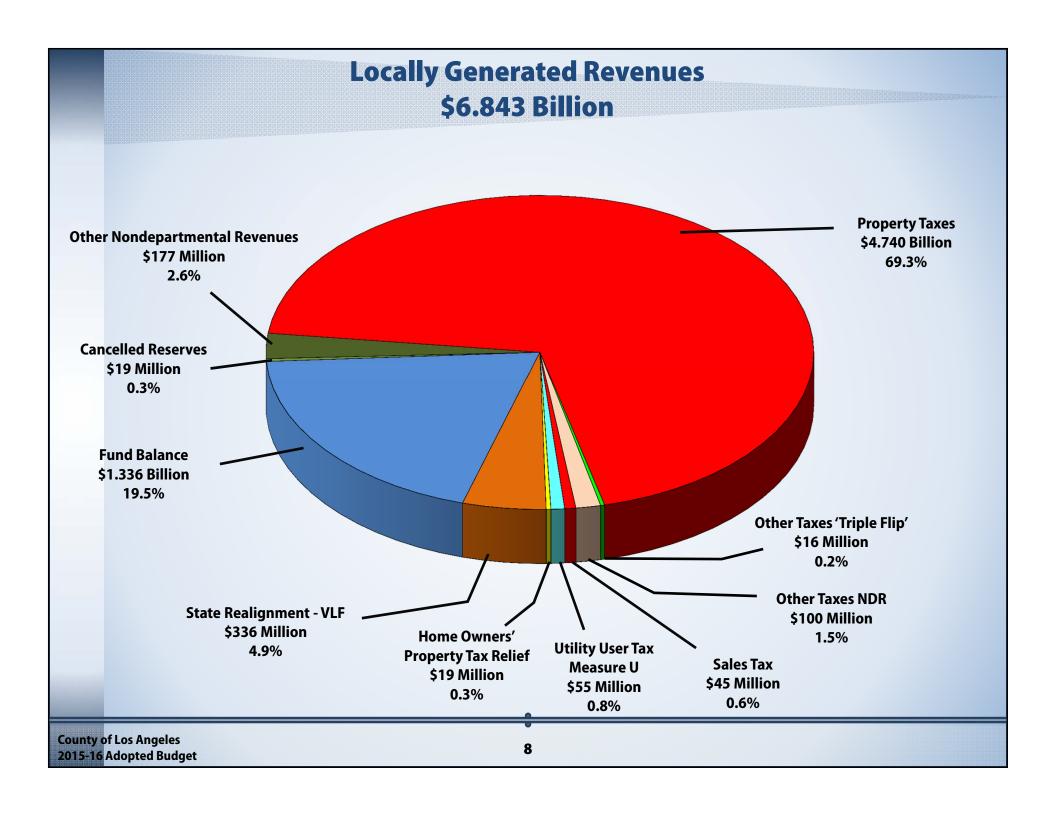


Amounts in Billions





Amounts in Billions



Mandated vs. Discretionary Cost 2015-16 Adopted Budget \$27.116 Billion*

Program Specific Revenue/Fixed Costs \$20.273 Billion (74.8%)

(\$ in Millions)		
Health/Social Services	\$11,080.4	
Property Tax Administration	80.2	
Prop 172 - Public Safety Augmentation Fund	732.4	
Sheriff 620.4		
District Attorney 112.0		
Special Funds/Districts	5,865.3	
Revenues That Offset Costs	2,374.0	
Trial Court Funding	140.7	

*Excludes major interfund transfers of revenue that would artificially inflate the size of the total County budget

**Flexible Costs include one-time only expenditures and mandatory functions with discretionary service levels

County of Los Angeles 2015-16 Adopted Budget

NCC \$6.843 Billion (25.2%) Flexible Costs**

Public Protection - \$1.648 Billion (6.0%) (\$ in Millions)			
Community-Based Contracts	\$2.9		
Coroner	32.5		
District Attorney	142.7		
Emergency Preparedness	4.7		
Fire – Lifeguards	30.1		
LARICS	1.9		
Probation	250.5		
Provisional Financing Uses – Public Safety	43.5		
Sheriff	1,139.3		

\$4.029 Billion (14.8%)

All Other Costs - \$2.381 Billion (8.8%) (\$ in Millions)			
Agric. Comm./Weights & Measures	\$11.1		
Animal Care and Control	28.5		
Appropriations for Contingencies	14.6		
Capital Projects	582.1		
Consumer Affairs	7.9		
Countywide Services	100.3		
Extraordinary Maintenance	162.5		
General Government	711.0		
Health	3.7		
Health-Tobacco	69.0		
Homeless Services	45.4		
Mental Health	54.2		
Other Public Services	163.7		
Parks and Recreation	135.6		
Project & Facility Development	46.1		
Provisional Financing Uses - Other	96.7		
Public Health	102.2		
Recreation and Cultural	26.3		
Regional Planning	20.2		

Non-Flexible Costs \$2.814 Billion (10.4%)

MOE & Mandatory Costs - \$2.743 Billion (10.1%) (\$ in Millions)			
Alternate Public Defender	\$59.2		
District Attorney	52.7		
Health/Mental Health	715.5		
Court Related (Indigent Defense \$55.9)	292.4		
Probation – Other	278.3		
Public Defender	195.3		
Social Services	744.9		
Sheriff	404.3		

Other Non-Flexible Costs - \$71.1 Million (0.3%) (\$ in Millions)		
Grand Jury	\$1.8	
Judgments & Damages/Insurance	19.4	
Museums Obligation	49.9	

9