Consumer Satisfaction Survey Summary



Spring 2023 – Older Adult Version

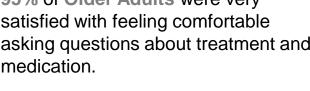
The Los Angeles County Department of Mental Health administers surveys over the course of one week once a year to assess how our consumers feel about our services. In Spring 2023, we received 9,545 complete responses. Older Adults had the fewest surveys completed with 807 or 8.5% of all surveys.







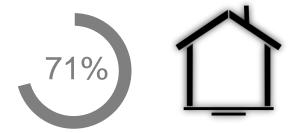
95% of Older Adults were very satisfied with feeling comfortable asking questions about treatment and medication.



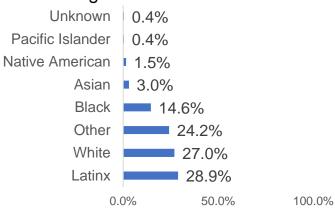
95% of Older Adults were very satisfied with the times that treatment was available and felt the times were good for them.



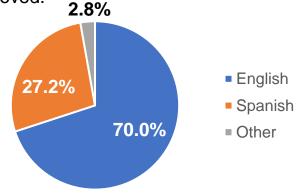




74% of Older Adults were very satisfied that their symptoms were not bothering them as much.



71% of Older Adults were very satisfied that that their housing situation had improved.



Most Older Adult surveys were completed in English or Spanish with a smaller number in Armenian, Korean, and Russian.

Most Older Adult survey participants were Latinx, which reflects the demographics of Los Angeles County.

Note: Percentages were rounded up except if under 1%. Images are attributed to Creative Commons.