LOS ANGELES COUNTY JUSTICE CARE CARE DPORTUNITIES DEPARTMENT

Jail Closure Update

January 30, 2024

Judge Songhai Armstead (Ret.) | Director



Jail Closure Requires Involvement From Different Stakeholders

Partnership among numerous County and non-County entities is critical to achieve depopulation and closure



County Stakeholders

Justice: LASD, DA, PD/APD/IDCO, Probation, JCOD

Health: DMH, DHS-ODR, DHS-CHS, DPH-SAPC

Other Key Stakeholders: CEO, DOJ Compliance, County Counsel, Public Works, ISD, CCJCC, DME






Key Components to Close Men's Central Jail (MCJ)







Remodel and update space for populations currently in MCJ at other existing jail facilities

All three components are essential to safely reduce the population to 7,169* and effectuate closure. All stakeholders are needed for depopulation and closure.

* Previous consultants have estimated that the jail population must stabilize at 7,169 for MCJ closure.

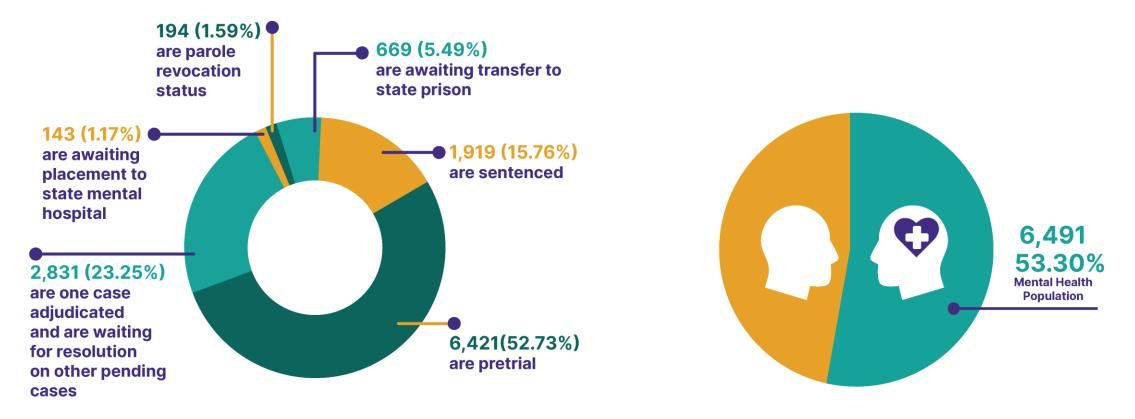
Jail Population Has Declined



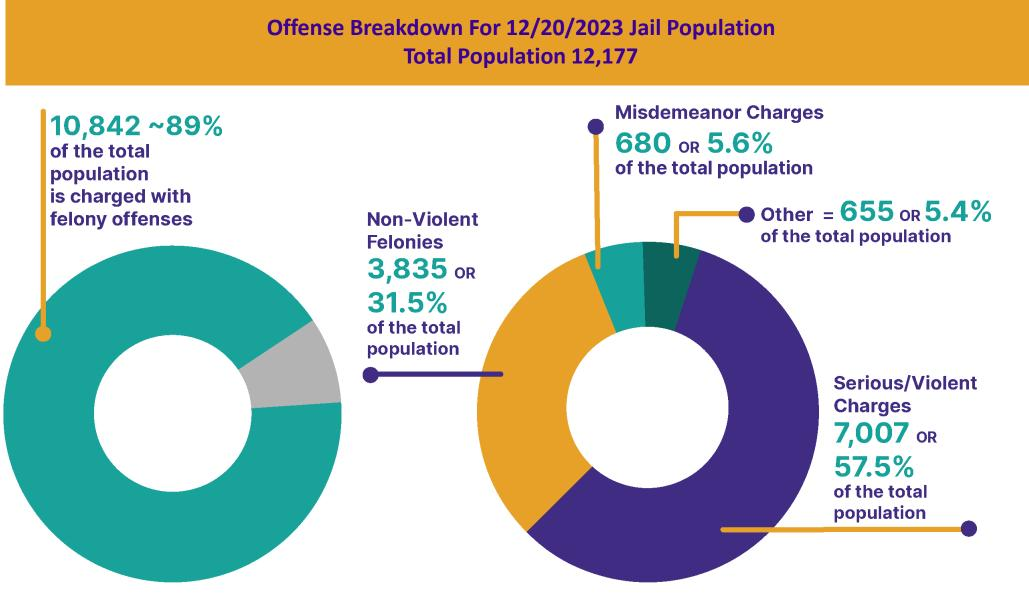
Jail Population Breakdown

To develop effective strategies to depopulate and close MCJ, it is important to understand the current jail population.

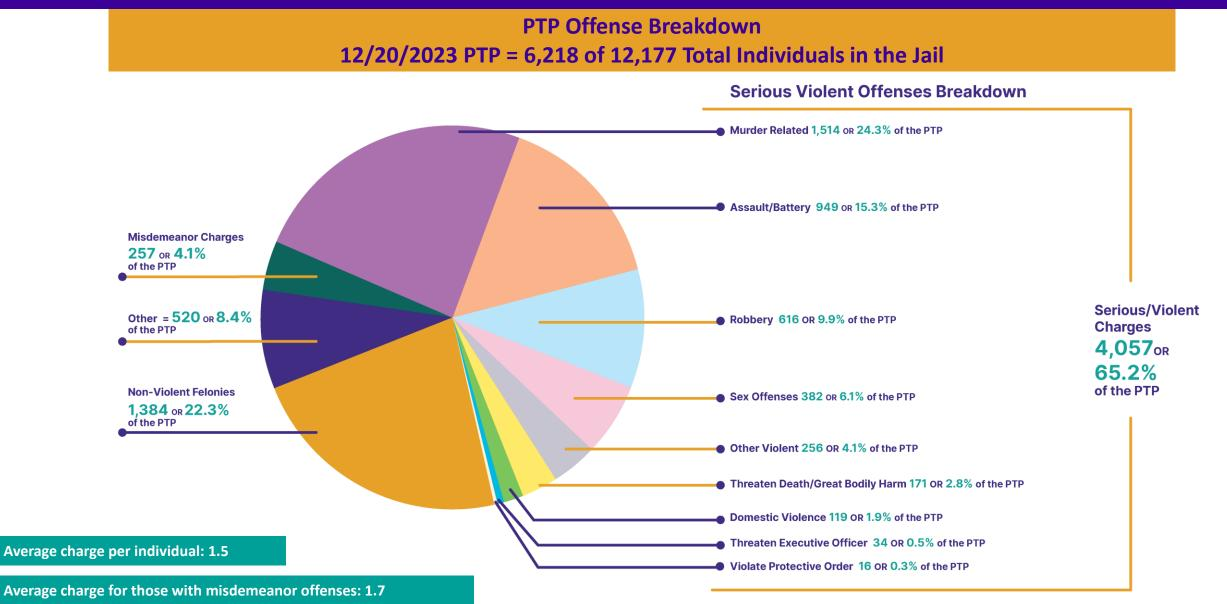
Total Jail Population 1/16/2024 = 12,177



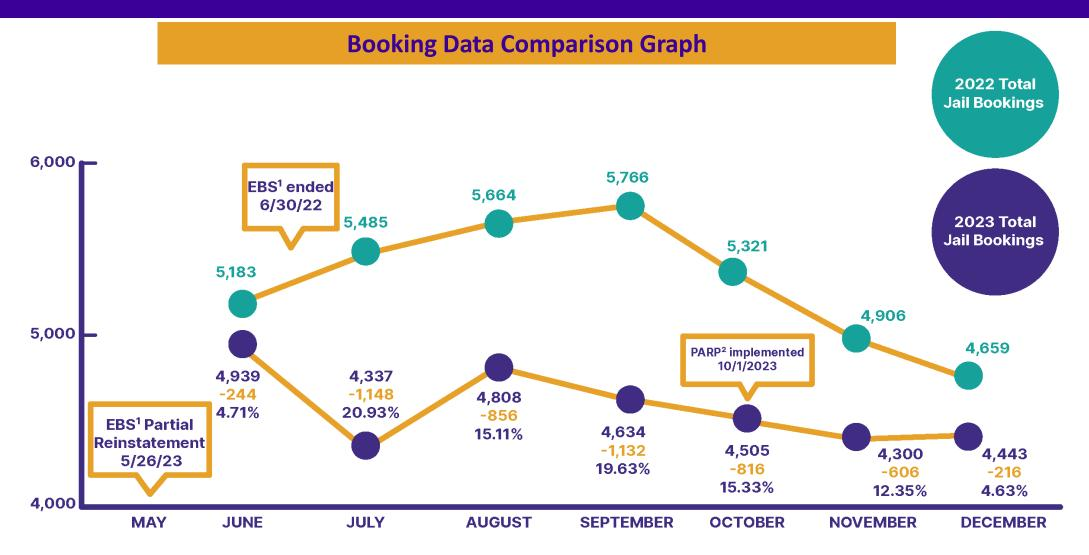
Offense Breakdown Total Jail Population



Pre-Trial Population (PTP) Offense Analysis



The Bail Schedule Impacts Jail Population



¹EBS = Emergency Bail Schedule ²PARP = Pre-Arraignment Release Protocols

Progress in Reducing the Length of Stay For Certain Cases

The County has been successful in reducing the length of stay for two types of cases by expediting transfers to state prison and state mental hospitals:



Key Takeaways



Over 53% of the jail population have mental health conditions



In 2023, EBS and PARP helped reduce the jail population, however the Court can modify the bail schedule at anytime



Serious and violent offenses constitute approximately 60% of the jail population



Further depopulation of the jail will require interventions that address the high needs of the population and the larger percentage of individuals with serious and violent charges



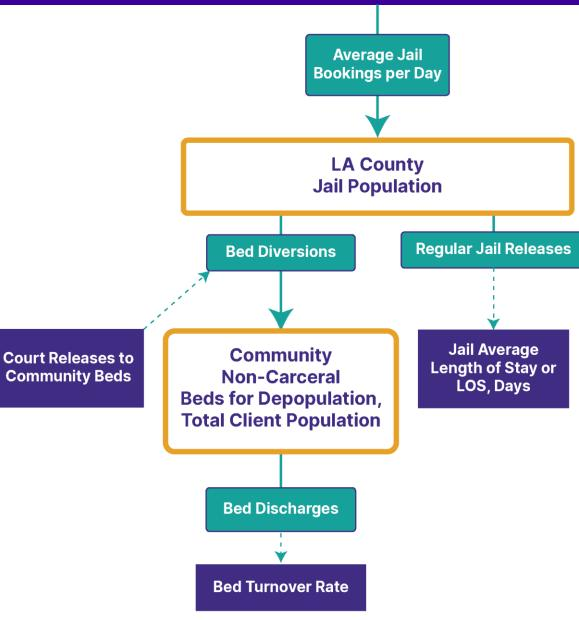
Over 52% of the jail is currently in pre-trial status, with over 65% detained for serious or violent charges. Sample Timeline & Next Steps

!!

Jail Population Modeling Flow Chart

Actions To Reduce Inflow:

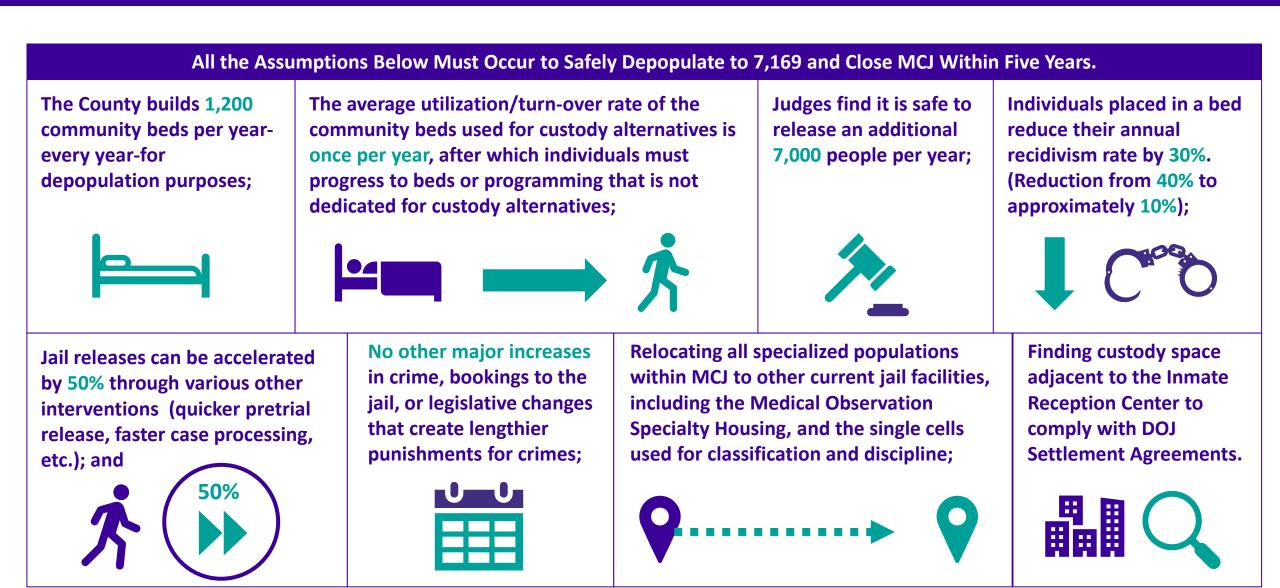
- Emergency Bail Schedule (EBS) and Pre-Arraignment Release Protocols (PARP)
- Alternative Crisis Response
- Countywide coordination of prefiling diversion programs
- Justice Connect Support Center
- County programs that reduce recidivism



Actions To Increase Outflow:

- ODR Beds
- DMH Interim Housing
- DPH-SAPC Programs
- JCOD Rapid Diversion Program
- JCOD STOP Program
- Expedited transfers to State Prison and State Hospitals
- Faster processing of criminal cases

Five Year Jail Closure Plan



Tackling Jail Closure



Depopulating and closing MCJ requires ongoing coordination across County departments.



JCOD is initiating a review of individuals recently released who had excessive time in custody. This review will require partnership with our justice stakeholders so we can properly identify criminal case processing issues and develop strategies to expedite case processing and reduce time in custody.



JCOD is collaborating with the Superior Court to evaluate viable solutions to expand arraignment hours.



JCOD is developing a legislative proposal plan that will address expanding funding streams, community treatment for non-serious, non-violent felonies, and potential custody alternatives for other types of offenses.



JCOD will continue to work with stakeholders by providing quarterly data analysis to inform dedicated depopulation bed development, expansion of supportive services, and remodeling of jail facility plans. JCOD will request stakeholders to provide written plans in their areas of expertise to incorporate into a larger comprehensive proposal.

LOS ANGELES COUNTY JUSTICE CARE Opportunities Department

jcod.lacounty.gov

