

#### DOWNTOWN WOMEN'S CENTER

#### Homelessness ends here.

Joe Altepeter, Director of Voc Ed & Social Enterprise
Tia Joshua, Social Enterprise Operations Manager
Dena Younkin, Product & Merchandise Senior Manager
Sarah Espinoza, Workforce Development Manager
Amy Turk, Chief Program Officer

# Social Enterprise & Permanent Supportive Housing

- What is Social Enterprise?
- What is the function of a social enterprise?
- What is DWC's Social Enterprise, and its workforce development programming?
- What are the Impacts of Merging Permanent Supportive Housing with Social Enterprise?



### What is a Social Enterprise?









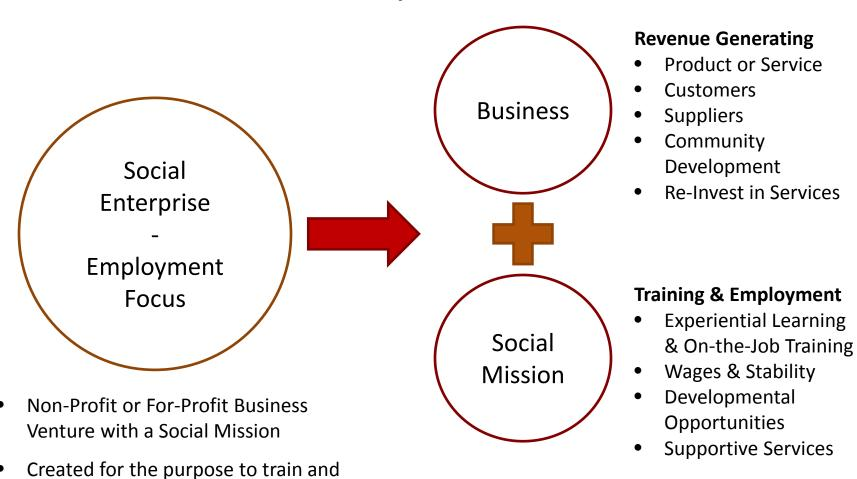




Social enterprises use a typical business model and the power of the marketplace to advance their social mission.



## Social Enterprise Overview



employ individuals with barriers to

competitive employment



### What is a Social Enterprise?













Social enterprises use a typical business model and the power of the marketplace to advance their social mission.



## What is DWC's Social Enterprise?



handMADE







Café & Gift Boutique











Resale Boutique







Café & Gift Boutique



Resale Boutique

#### **MADE Stores**

Café & Gift Boutique

**Resale Boutique** 

Staffing & Merchandise Management

Financial & Social Profit

#### **SET to Work**

**Skills Building** 

Perm &Trans Jobs

**Supportive Services** 

Competitive Employment











handMADE

#### handMADE

**Product Line** 

Stores & Pop-Up Shops

Wholesale & On-Line

Financial & Social Profit

#### **SET to Create**

**Skills Building** 

**Transitional Jobs** 

**Support Services** 

Competitive Employment











#### **Innovative Strategies**

Earn & Learn

**Educational Bridge** 

**Social Enterprise** 

**Integrated Services** 

**Transitional Jobs** 

**Co-Located Supports** 

Work First Approach

**Trauma Informed Care** 











#### **Programs & Mission**

Voc Ed

**Learning Center** 

**Job-Training** 

SET to Work

Workshops

**Supportive Services** 

**Employment Ready** 

Perm & Trans Jobs




## DWC's Integrated Social Enterprise



















## DWC's Integrated Services



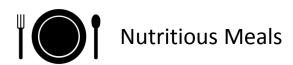
3,000 Annually

Community Engagement
Volunteer Support
Advocacy





Permanent Supportive Housing 95% of Women Remain Housed



Basic Needs
Trauma Informed Care



Enrichment & Education

Job-Readiness

Employment



## Innovative Strategies Ending Unemployment & Homelessness









#### **Job-Training**

70% Completion Rate


#### **Employment**

100+ Women in 2 yrs 63% Retention Rate 73% Positive Exits

20 Women w/in SE 10 Peer Leaders

## Mental Health & Self-Worth

350+ Voc Education 200+ Job Counseling















Homelessness ends here.

## Thank You Q&A

www.MADEbyDWC.org

facebook.com/MADEbyDWC

instagram.com/MADEbyDWC