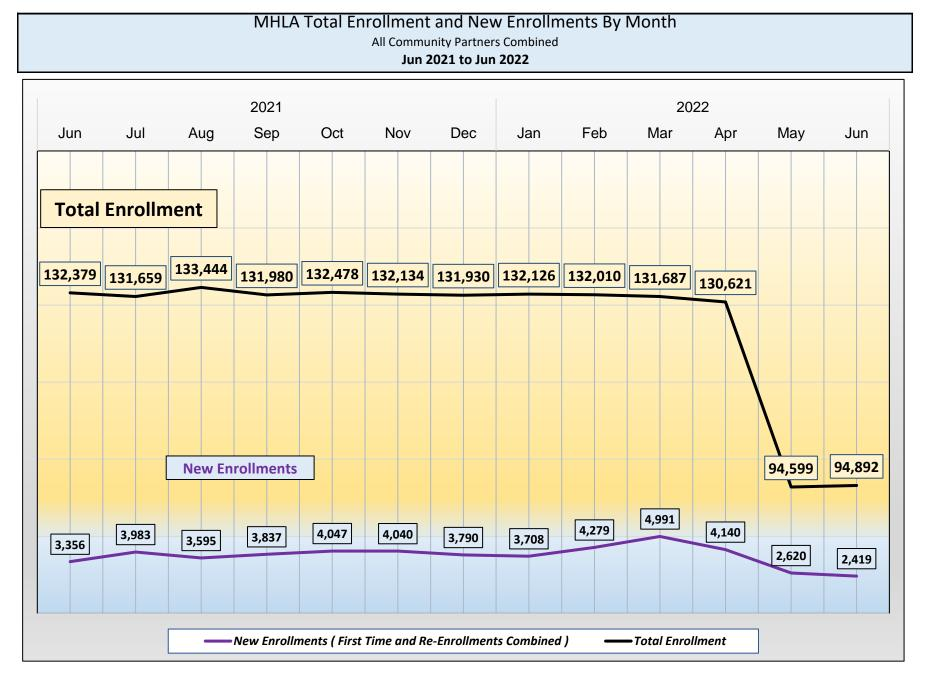
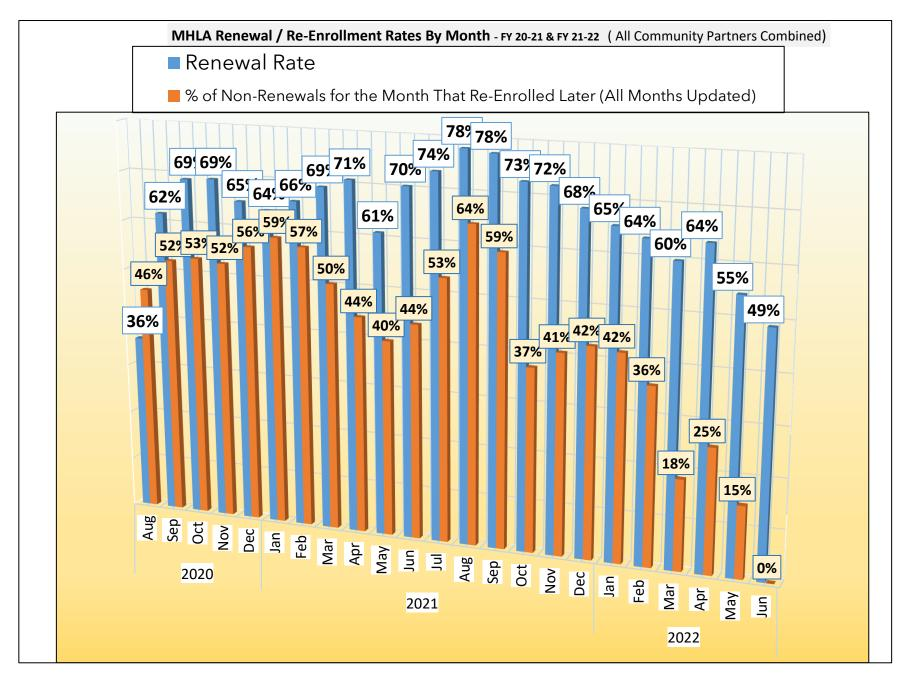


# My Health LA Monthly Enrollment Report June 2022

# **Table of Contents**

A.	MHLA Total Enrollment and New Enrollments By Month All Community Partners Combined	2
В.	MHLA Renewal / Re-Enrollment Rates By Month All Community Partners Combined	3
C.	How Many MHLA Members Does Each Community Partner Have? MHLA Enrollment Table By Community Partner - June 2022	4
D.	How Many Renewed Their Application? Renewal Rate By Community Partner - June 2022	7





## How Many MHLA Members Does Each Community Partner Have?

MHLA Enrollment Table By Community Partner - June 2022

	Community Partner	# of MHLA Members		How Much H	las Changed?	
	(A to Z)	Last year	Last Month	Current	Since Last Month	Since Last Year
		June 2021	May 2022	June 2022		
1	AAA COMPREHENSIVE HEALTHCARE, INC.	76	14	12	0.0% Increase	0.0% Increase
2	ALL FOR HEALTH, HEALTH FOR ALL, INC.	332	174	169	-2.9% Decrease 🛛 🔶	-49.1% Decrease 🛛 🔶
3	ALL INCLUSIVE COMMUNITY HEALTH CENTER	382	468	466	-0.4% Decrease 🛛 🔶	+22.0% Increase
4	ALTAMED HEALTH SERVICES CORPORATION	3,505	2,087	2,084	-0.1% Decrease 🛛 🔶	-40.5% Decrease 🛛 🔶
5	APLA HEALTH AND WELLNESS	182	177	182	+2.8% Increase	0.0% Increase
6	ARROYO VISTA FAMILY HEALTH FOUNDATION	3,034	2,397	2,410	+0.5% Increase	-20.6% Decrease 🔶
7	ASIAN PACIFIC HEALTH CARE VENTURE, INC.	2,233	1,430	1,442	+0.8% Increase	-35.4% Decrease 🔶
8	BARTZ-ALTADONNA COMMUNITY HEALTH CENTER	515	529	539	+1.9% Increase	+4.7% Increase
9	BEHAVIORAL HEALTH SERVICES, INC.	155	188	197	+4.8% Increase	+27.1% Increase
10	BENEVOLENCE INDUSTRIES, INCORPORATED	526	517	527	+1.9% Increase	+0.2% Increase
11	CENTER FOR FAMILY HEALTH AND EDUCATION, INC.	223	208	216	+3.8% Increase	-3.1% Decrease 🛛 🔶
12	CENTRAL CITY COMMUNITY HEALTH CENTER, INC.	1,379	1,077	1,072	-0.5% Decrease 🛛 🔶	-22.3% Decrease 🔶
13	CENTRAL NEIGHBORHOOD HEALTH FOUNDATION	462	311	310	-0.3% Decrease 🛛 🔶	-32.9% Decrease 🔶
14	CHINATOWN SERVICE CENTER	166	97	97	0.0% Increase	-41.6% Decrease 🔶
15	CLINICA MSR. OSCAR A. ROMERO	3,957	2,228	2,277	+2.2% Increase	-42.5% Decrease 🔶

4

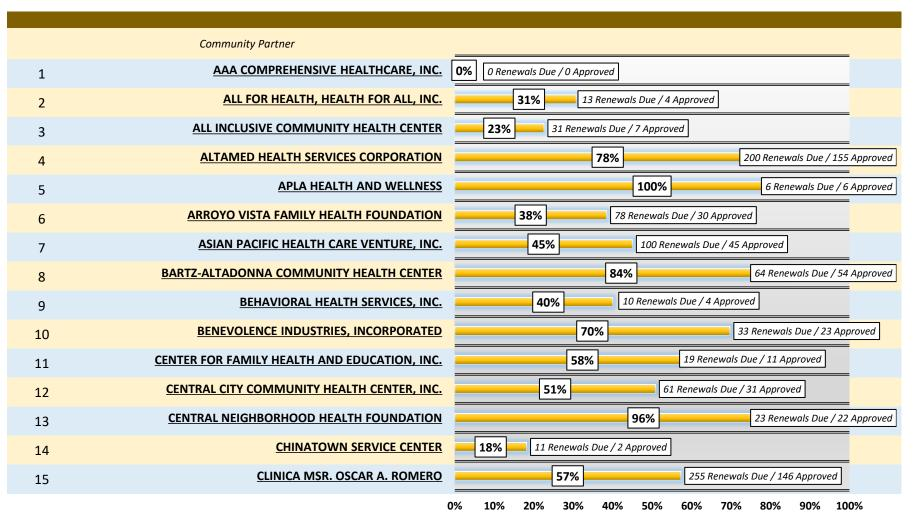
16	COMMUNITY HEALTH ALLIANCE OF PASADENA	2,115	1,661	1,668	+0.4% Increase	-21.1% Decrease 🛛 🕂
17	COMPREHENSIVE COMMUNITY HEALTH CENTERS, INC.	3,146	2,907	2,908	+0.0% Increase	-7.6% Decrease 🔶
18	EAST VALLEY COMMUNITY HEALTH CENTER, INC.	4,194	3,253	3,224	-0.9% Decrease 🔶	-23.1% Decrease 🔶
19	EL PROYECTO DEL BARRIO, INC.	3,911	2,346	2,375	+1.2% Increase 🕇	-39.3% Decrease 🛛 🕂
20	FAMILY HEALTH CARE CENTERS OF GREATER LOS ANGELES, INC.	4,367	3,009	3,009	0.0% Increase 🕇	-31.1% Decrease 🔶
21	GARFIELD HEALTH CENTER	138	84	83	-1.2% Decrease 🛛 🔶	-39.9% Decrease 🛛 🕂
22	HARBOR COMMUNITY CLINIC	806	661	662	+0.2% Increase	-17.9% Decrease 🛛 🔶
23	HERALD CHRISTIAN HEALTH CENTER	90	56	55	-1.8% Decrease 🛛 🔶	-38.9% Decrease 🛛 🕂
24	JWCH INSTITUTE, INC.	9,860	7,231	7,255	+0.3% Increase 🕇	-26.4% Decrease 🔶
25	KEDREN COMMUNITY HEALTH CENTER, INC.	126	137	146	+6.6% Increase	+15.9% Increase
26	KHEIR CLINIC	1,924	1,460	1,464	+0.3% Increase	-23.9% Decrease 🔶
27	LOS ANGELES CHRISTIAN HEALTH CENTERS	1,154	1,032	1,055	+2.2% Increase	-8.6% Decrease 🔶
28	LOS ANGELES LGBT CENTER	23	18	17	-5.6% Decrease 🔶	-26.1% Decrease 🔶
29	NORTHEAST VALLEY HEALTH CORP.	10,617	6,974	6,983	+0.1% Increase	-34.2% Decrease 🔶
30	PEDIATRIC AND FAMILY MEDICAL CENTER, DBA EISNER PEDIATRIC & FAMILY MEDICAL CENTER	4,193	2,801	2,817	+0.6% Increase	-32.8% Decrease 🔶
31	POMONA COMMUNITY HEALTH CENTER	561	543	539	-0.7% Decrease 🛛 🔶	-3.9% Decrease 🔶
32	QUEENSCARE HEALTH CENTERS	5,380	3,005	3,060	+1.8% Increase	-43.1% Decrease 🛛 🔶
33	SAMUEL DIXON FAMILY HEALTH CENTER, INC.	591	441	434	-1.6% Decrease 🔶	-26.6% Decrease 🔶
34	SAN FERNANDO COMMUNITY HOSPITAL DBA SAN FERNANDO CHC	1,186	661	667	+0.9% Increase	-43.8% Decrease 🛛 🔶

35	SOUTH CENTRAL FAMILY HEALTH CENTER	5,005	3,458	3,477	+0.5% Increase	-30.5% Decrease 🛛 🔶
36	ST. JOHN'S WELL CHILD AND FAMILY CENTER, INC.	22,982	18,197	18,208	+0.1% Increase	-20.8% Decrease 🔶
37	TARZANA TREATMENT CENTER, INC.	975	671	680	+1.3% Increase	-30.3% Decrease 🛛 🕂
38	THE ACHIEVABLE FOUNDATION	32	27	29	+7.4% Increase 🕇	-9.4% Decrease 🛛 🕂
39	THE CHILDREN'S CLINIC, SERVING CHILDREN AND THEIR FAMILIES	3,351	1,988	1,988	0.0% Increase	-40.7% Decrease 🔶
40	THE CLINIC, INC.	1,496	1,096	1,106	+0.9% Increase	-26.1% Decrease 🛛 🕂
41	THE LOS ANGELES FREE CLINIC, DBA SABAN COMMUNITY CLINIC	5,352	3,531	3,489	-1.2% Decrease 🛛 🔶	-34.8% Decrease 🛛 🔶
42	THE NORTHEAST COMMUNITY CLINIC	1,698	877	871	-0.7% Decrease 🛛 🕂	-48.7% Decrease 🛛 🕂
43	UNIVERSAL COMMUNITY HEALTH CENTER	145	144	149	+3.5% Increase 🕇	+2.8% Increase
44	UNIVERSITY MUSLIM MEDICAL ASSOCIATION, INC. (UMMA)	1,197	749	758	+1.2% Increase	-36.7% Decrease 🔶
45	VALLEY COMMUNITY HEALTHCARE	5,520	3,257	3,247	-0.3% Decrease 🛛 🔶	-41.2% Decrease 🛛 🕂
46	VENICE FAMILY CLINIC	3,941	6,057	6,047	-0.2% Decrease 🛛 🔶	+53.4% Increase 🕇
47	VIA CARE COMMUNITY HEALTH CENTER, INC.	2,203	1,940	1,936	-0.2% Decrease 🛛 🔶	-12.1% Decrease 🔶
48	WATTS HEALTHCARE CORP.	634	412	428	+3.9% Increase	-32.5% Decrease 🔶
49	WESTSIDE FAMILY HEALTH CENTER	366	232	237	+2.2% Increase	-35.2% Decrease 🛛 🔶
50	WHITE MEMORIAL COMMUNITY HEALTH CENTER	343	380	399	+5.0% Increase	+16.3% Increase
51	WILMINGTON COMMUNITY CLINIC	1,871	1,401	1,422	+1.5% Increase	-24.0% Decrease 🔶
	Total	132,379	94,599	94,892	+0.3% Increase	-28.3% Decrease 🔶

# How Many Renewed Their Application?

## **Renewal Rate By Community Partner - June 2022**

(A to Z)



Continued On Next Page

16	COMMUNITY HEALTH ALLIANCE OF PASADENA	53% 76 Renewals Due / 40 Approved
17	COMPREHENSIVE COMMUNITY HEALTH CENTERS, INC.	68% 252 Renewals Due / 171 Approved
18	EAST VALLEY COMMUNITY HEALTH CENTER, INC.	43% 157 Renewals Due / 67 Approved
19	EL PROYECTO DEL BARRIO, INC.	53% 190 Renewals Due / 101 Approved
20	FAMILY HEALTH CARE CENTERS OF GREATER LOS ANGELES, INC.	53% 216 Renewals Due / 114 Approved
21	GARFIELD HEALTH CENTER	67% 3 Renewals Due / 2 Approved
22	HARBOR COMMUNITY CLINIC	67% 33 Renewals Due / 22 Approved
23	HERALD CHRISTIAN HEALTH CENTER	2 Renewals Due / 1 Approved
24	JWCH INSTITUTE, INC.	57% 589 Renewals Due / 335 Approved
25	KEDREN COMMUNITY HEALTH CENTER, INC. 0	% 3 Renewals Due / 0 Approved
26	KHEIR CLINIC	60% 75 Renewals Due / 45 Approved
27	LOS ANGELES CHRISTIAN HEALTH CENTERS	42% 50 Renewals Due / 21 Approved
28	LOS ANGELES LGBT CENTER	0% 0 Renewals Due / 0 Approved
29	NORTHEAST VALLEY HEALTH CORP.	49% 528 Renewals Due / 258 Approved
30	PEDIATRIC AND FAMILY MEDICAL CENTER, DBA EISNER	76% 154 Renewals Due / 117 Approve
31	POMONA COMMUNITY HEALTH CENTER	67% 30 Renewals Due / 20 Approved
32	QUEENSCARE HEALTH CENTERS	40% 257 Renewals Due / 102 Approved
33	SAMUEL DIXON FAMILY HEALTH CENTER, INC.	41% 32 Renewals Due / 13 Approved
34	SAN FERNANDO COMMUNITY HOSPITAL DBA SAN FERNANDO	34% 94 Renewals Due / 32 Approved
	0	% 20% 40% 60% 80% 100%

Continued On Next Page

35	SOUTH CENTRAL FAMILY HEALTH CENTER	43% 350 Renewals Due / 149 Approved
36	ST. JOHN'S WELL CHILD AND FAMILY CENTER, INC.	39% 1243 Renewals Due / 481 Approved
37	TARZANA TREATMENT CENTER, INC.	58 Renewals Due / 34 Approved
38	THE ACHIEVABLE FOUNDATION	100% 2 Renewals Due / 2 Approved
39	THE CHILDREN'S CLINIC, SERVING CHILDREN AND THEIR FAMILIES	67% 160 Renewals Due / 107 Approved
40	THE CLINIC, INC.	66 Renewals Due / 11 Approved
41	THE LOS ANGELES FREE CLINIC, DBA SABAN COMMUNITY CLINIC	393 Renewals Due / 133 Approved
42	THE NORTHEAST COMMUNITY CLINIC	65 Renewals Due / 38 Approved
43	UNIVERSAL COMMUNITY HEALTH CENTER	50% 12 Renewals Due / 6 Approved
44	UNIVERSITY MUSLIM MEDICAL ASSOCIATION, INC. (UMMA)	48% 61 Renewals Due / 29 Approved
45	VALLEY COMMUNITY HEALTHCARE	49% 510 Renewals Due / 248 Approved
46	VENICE FAMILY CLINIC	42% 567 Renewals Due / 240 Approved
47	VIA CARE COMMUNITY HEALTH CENTER, INC.	56% 184 Renewals Due / 103 Approved
48	WATTS HEALTHCARE CORP.	20 Renewals Due / 15 Approved
49	WESTSIDE FAMILY HEALTH CENTER	27% 15 Renewals Due / 4 Approved
50	WHITE MEMORIAL COMMUNITY HEALTH CENTER	9 Renewals Due / 6 Approved
51	WILMINGTON COMMUNITY CLINIC	45% 55 Renewals Due / 25 Approved
	0	% 10% 20% 30% 40% 50% 60% 70% 80% 90% 100%