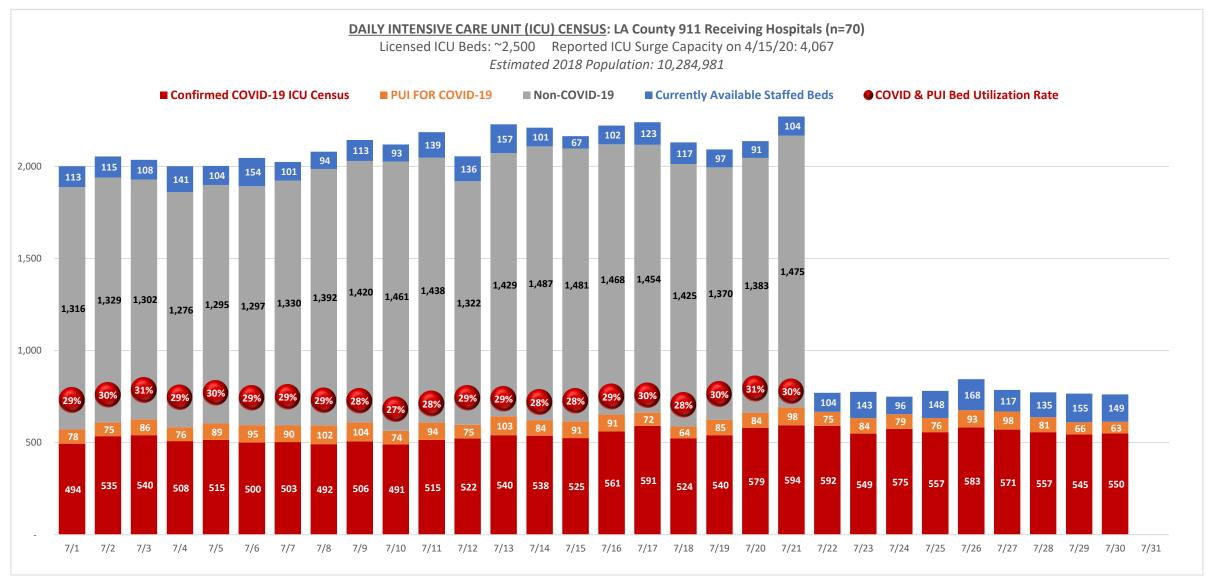


Data Source: ReddiNet Daily Hospital COVID Assessment Poll, and Snowflake CHA/CDPH

CHART 1A-LA

This is self reported data subject to error, represents 70 designated 9-1-1 receiving hospitals.

Surge Capacity - hospitals can flex additional beds to serve ICU/Isolation patients as needed.



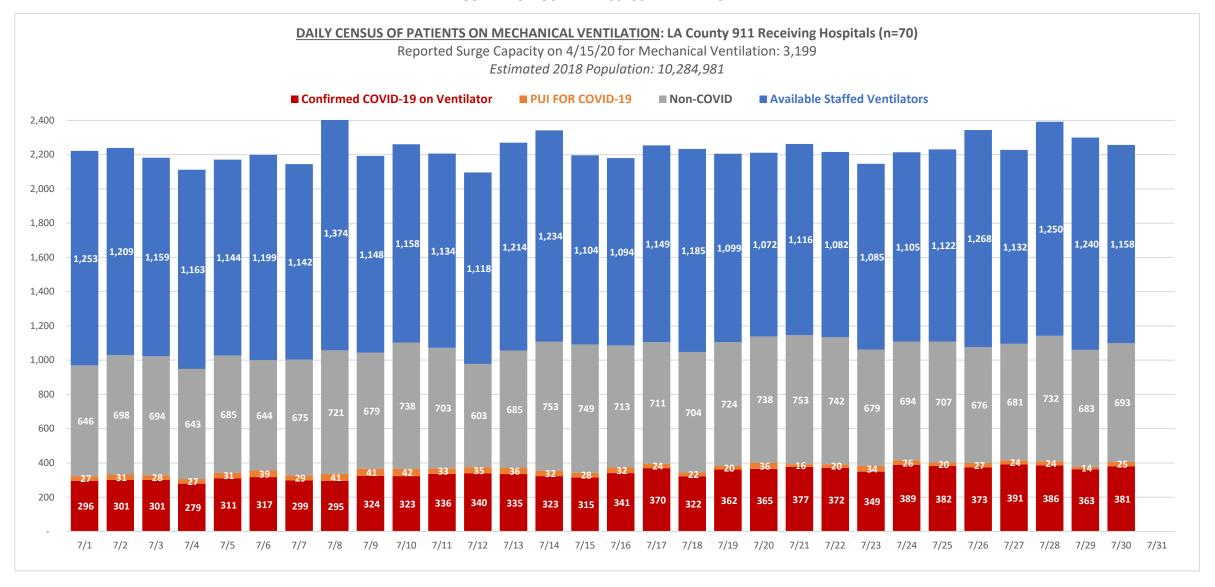
Data Source: ReddiNet Daily Hospital COVID Assessment Poll, and Snowflake CHA/CDPH

This is self reported data subject to error, represents 70 designated 9-1-1 receiving hospitals.

Surge Capacity - hospitals can flex additional beds to serve ICU/Isolation patients as needed.

Several large hospitals that do not routinely receive 9-1-1 transports also have additional beds that would increase bed capacity in the system.

CHART 1B-LA



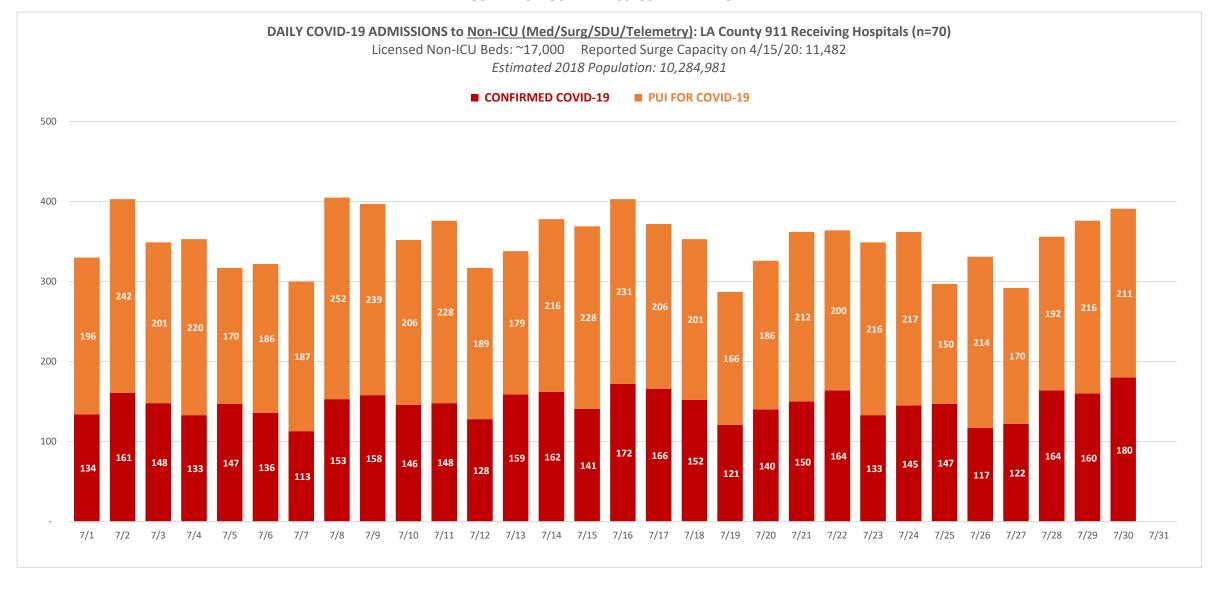
Data Source: ReddiNet Daily Hospital COVID Assessment Poll, and Snowflake CHA/CDPH

This is self reported data subject to error, represents 70 designated 9-1-1 receiving hospitals.

Surge Capacity - hospitals can flex additional beds to serve ICU/Isolation patients as needed.

Several large hospitals that do not routinely receive 9-1-1 transports also have additional beds that would increase bed capacity in the system.

CHART 1C-LA



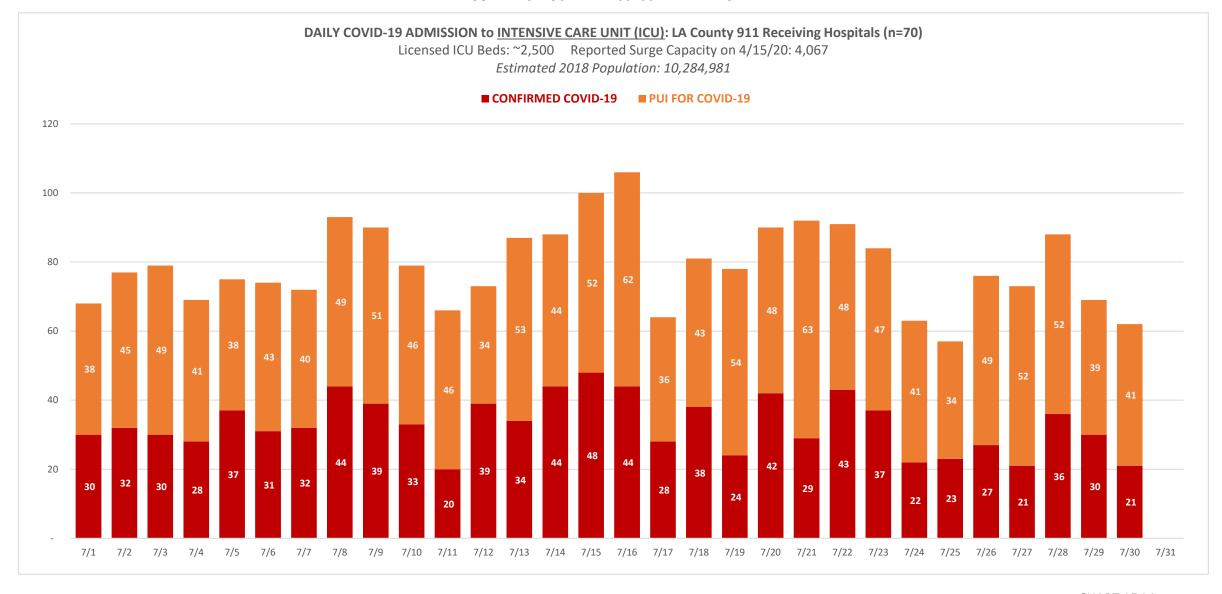
Data Source: ReddiNet Daily Hospital COVID Assessment Poll, and Snowflake CHA/CDPH

This is self reported data subject to error, represents 70 designated 9-1-1 receiving hospitals.

Surge Capacity - hospitals can flex additional beds to serve ICU/Isolation patients as needed.

Several large hospitals that do not routinely receive 9-1-1 transports also have additional beds that would increase bed capacity in the system.

CHART 1D-LA



Data Source: ReddiNet Daily Hospital COVID Assessment Poll, and Snowflake CHA/CDPH

This is self reported data subject to error, represents 70 designated 9-1-1 receiving hospitals.

Surge Capacity - hospitals can flex additional beds to serve ICU/Isolation patients as needed.

Several large hospitals that do not routinely receive 9-1-1 transports also have additional beds that would increase bed capacity in the system.

CHART 1E-LA

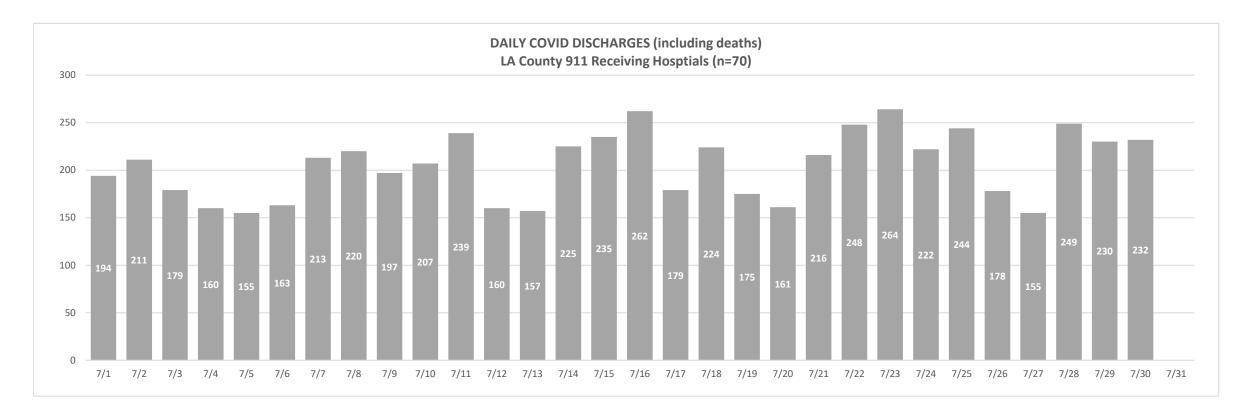
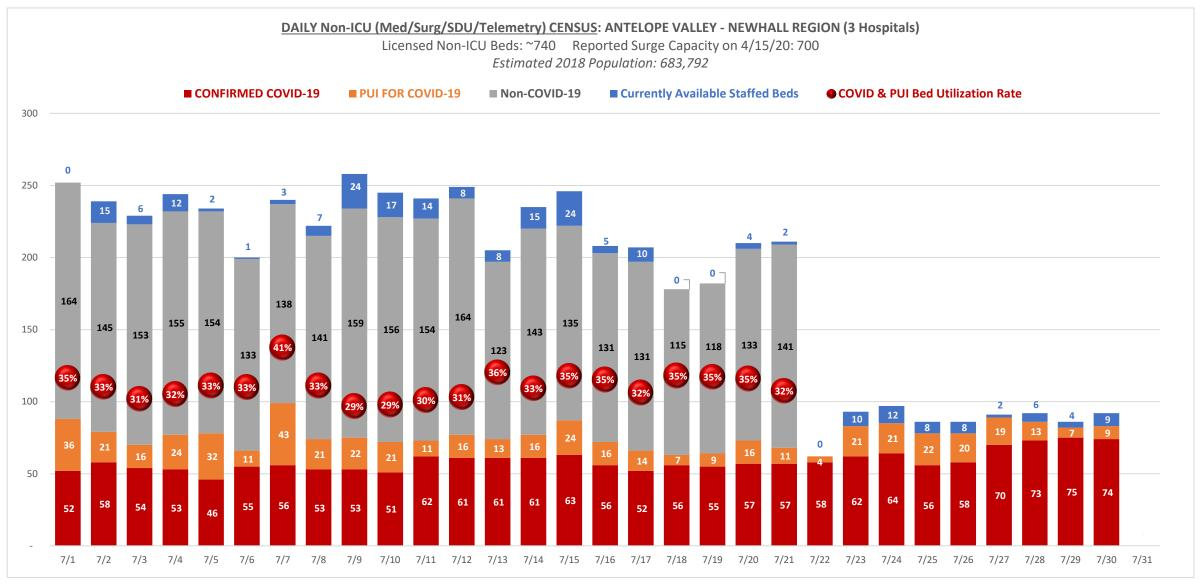


CHART 1F-LA

Data Source: ReddiNet Daily Hospital COVID Assessment Poll, and Snowflake CHA/CDPH

This is self reported data subject to error, represents 70 designated 9-1-1 receiving hospitals.

Surge Capacity - hospitals can flex additional beds to serve ICU/Isolation patients as needed.



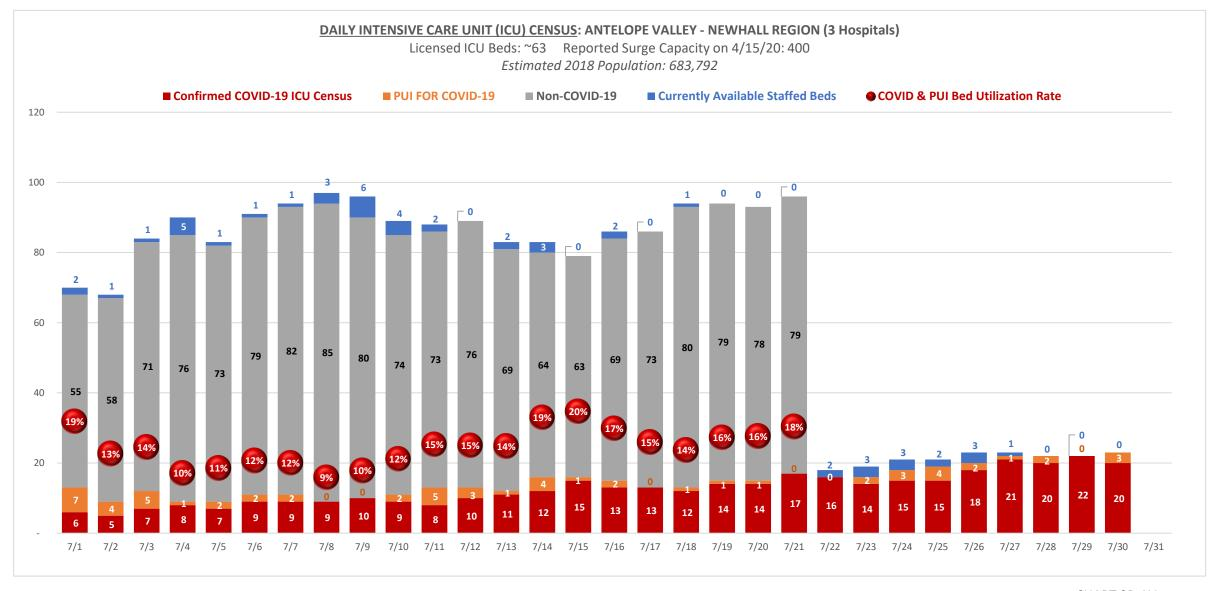
Data Source: ReddiNet Daily Hospital COVID Assessment Poll, and Snowflake CHA/CDPH

This is self reported data subject to error, represents 70 designated 9-1-1 receiving hospitals.

Surge Capacity - hospitals can flex additional beds to serve ICU/Isolation patients as needed.

Several large hospitals that do not routinely receive 9-1-1 transports also have additional beds that would increase bed capacity in the system.

CHART 2A-AV



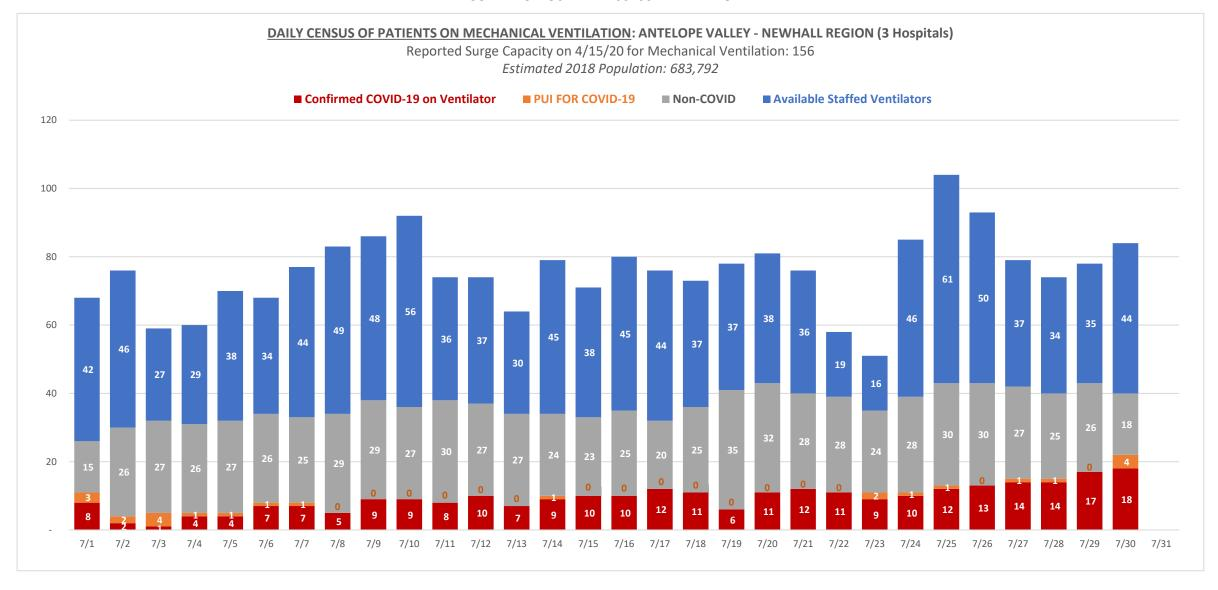
Data Source: ReddiNet Daily Hospital COVID Assessment Poll, and Snowflake CHA/CDPH

This is self reported data subject to error, represents 70 designated 9-1-1 receiving hospitals.

Surge Capacity - hospitals can flex additional beds to serve ICU/Isolation patients as needed.

Several large hospitals that do not routinely receive 9-1-1 transports also have additional beds that would increase bed capacity in the system.

CHART 2B-AV



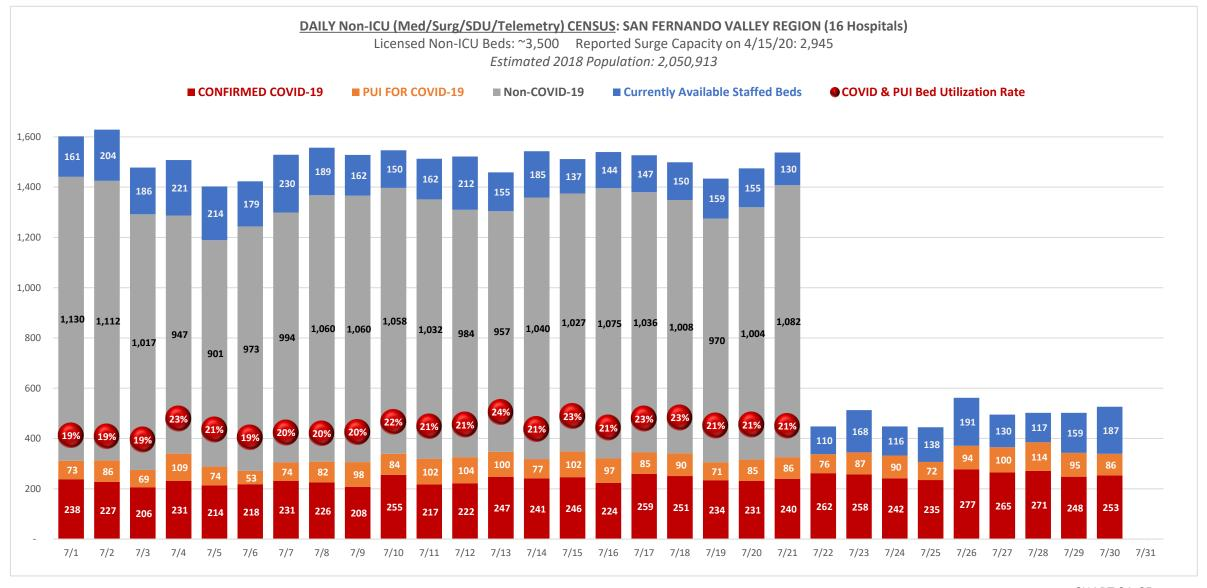
Data Source: ReddiNet Daily Hospital COVID Assessment Poll, and Snowflake CHA/CDPH

This is self reported data subject to error, represents 70 designated 9-1-1 receiving hospitals.

Surge Capacity - hospitals can flex additional beds to serve ICU/Isolation patients as needed.

Several large hospitals that do not routinely receive 9-1-1 transports also have additional beds that would increase bed capacity in the system.

CHART 2C-AV



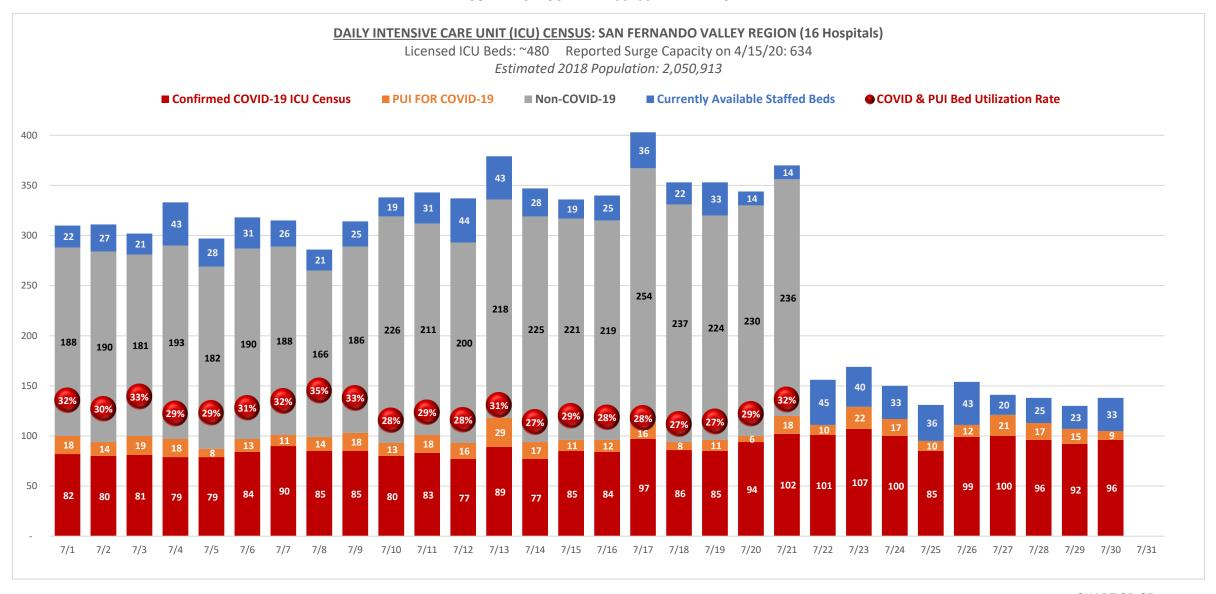
Data Source: ReddiNet Daily Hospital COVID Assessment Poll, and Snowflake CHA/CDPH

This is self reported data subject to error, represents 70 designated 9-1-1 receiving hospitals.

Surge Capacity - hospitals can flex additional beds to serve ICU/Isolation patients as needed.

Several large hospitals that do not routinely receive 9-1-1 transports also have additional beds that would increase bed capacity in the system.

CHART 3A-SF



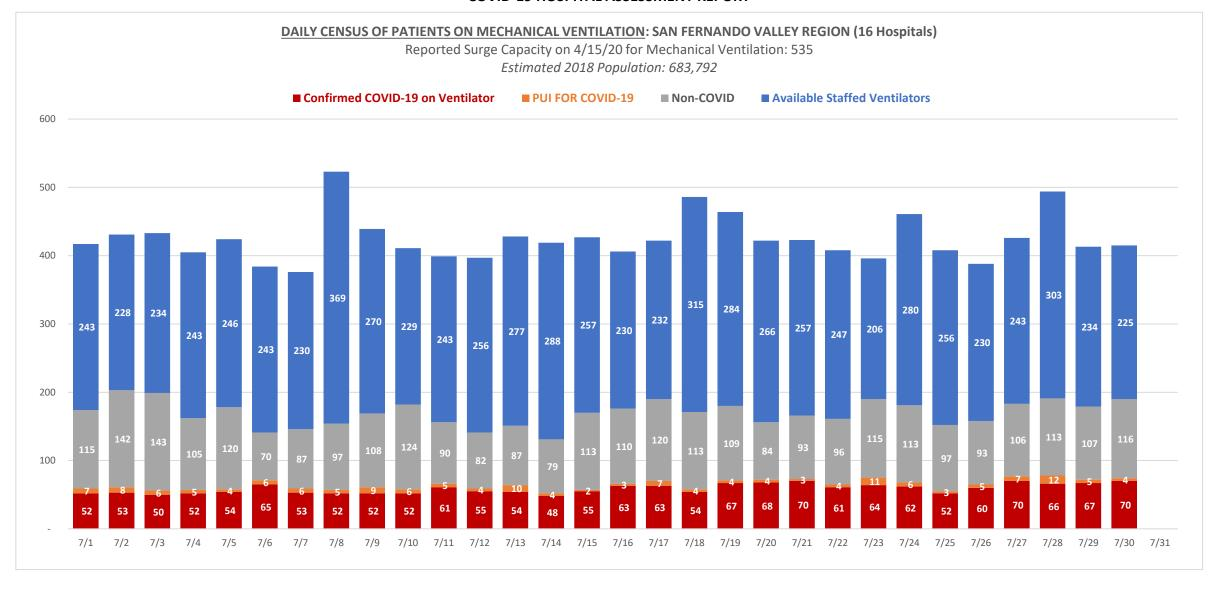
Data Source: ReddiNet Daily Hospital COVID Assessment Poll, and Snowflake CHA/CDPH

This is self reported data subject to error, represents 70 designated 9-1-1 receiving hospitals.

Surge Capacity - hospitals can flex additional beds to serve ICU/Isolation patients as needed.

Several large hospitals that do not routinely receive 9-1-1 transports also have additional beds that would increase bed capacity in the system.

CHART 3B-SF



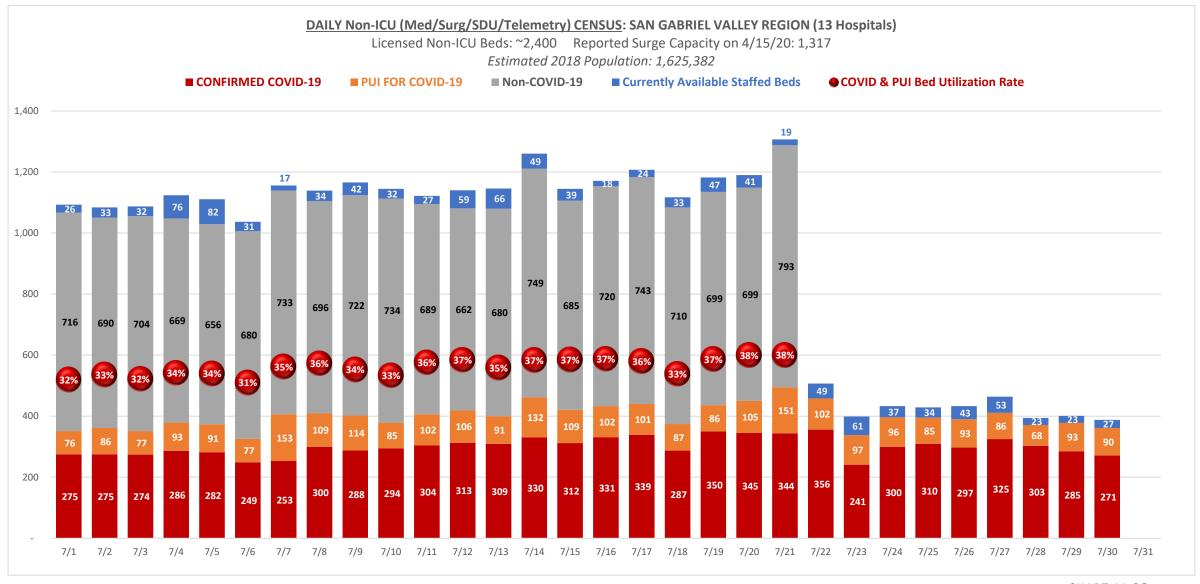
Data Source: ReddiNet Daily Hospital COVID Assessment Poll, and Snowflake CHA/CDPH

This is self reported data subject to error, represents 70 designated 9-1-1 receiving hospitals.

Surge Capacity - hospitals can flex additional beds to serve ICU/Isolation patients as needed.

Several large hospitals that do not routinely receive 9-1-1 transports also have additional beds that would increase bed capacity in the system.

CHART 3C-SF



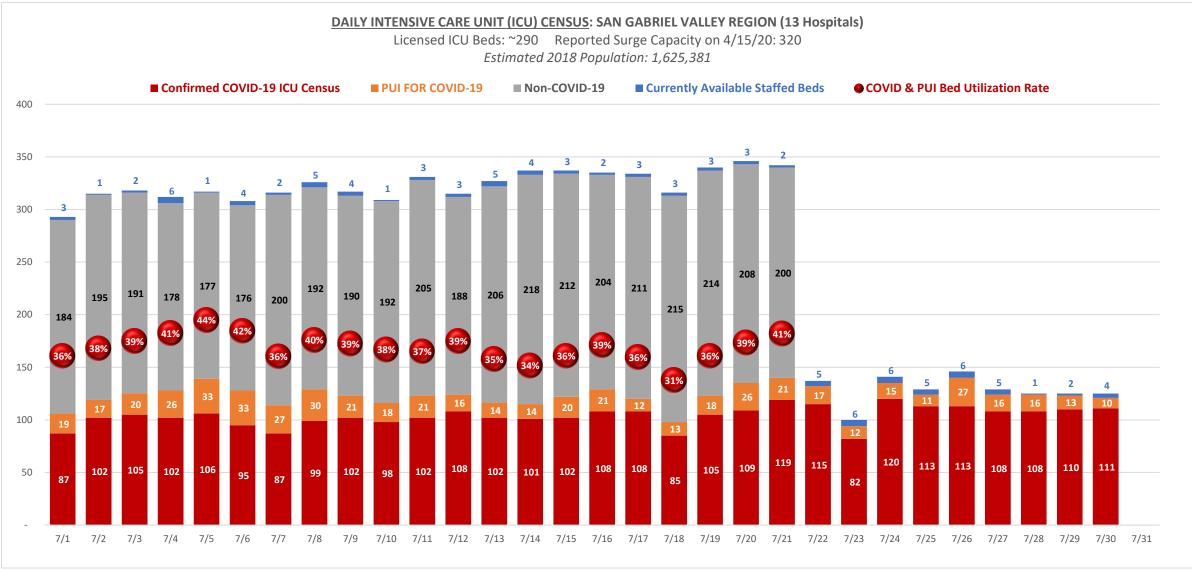
Data Source: ReddiNet Daily Hospital COVID Assessment Poll, and Snowflake CHA/CDPH

This is self reported data subject to error, represents 70 designated 9-1-1 receiving hospitals.

Surge Capacity - hospitals can flex additional beds to serve ICU/Isolation patients as needed.

Several large hospitals that do not routinely receive 9-1-1 transports also have additional beds that would increase bed capacity in the system.

CHART 4A-SG



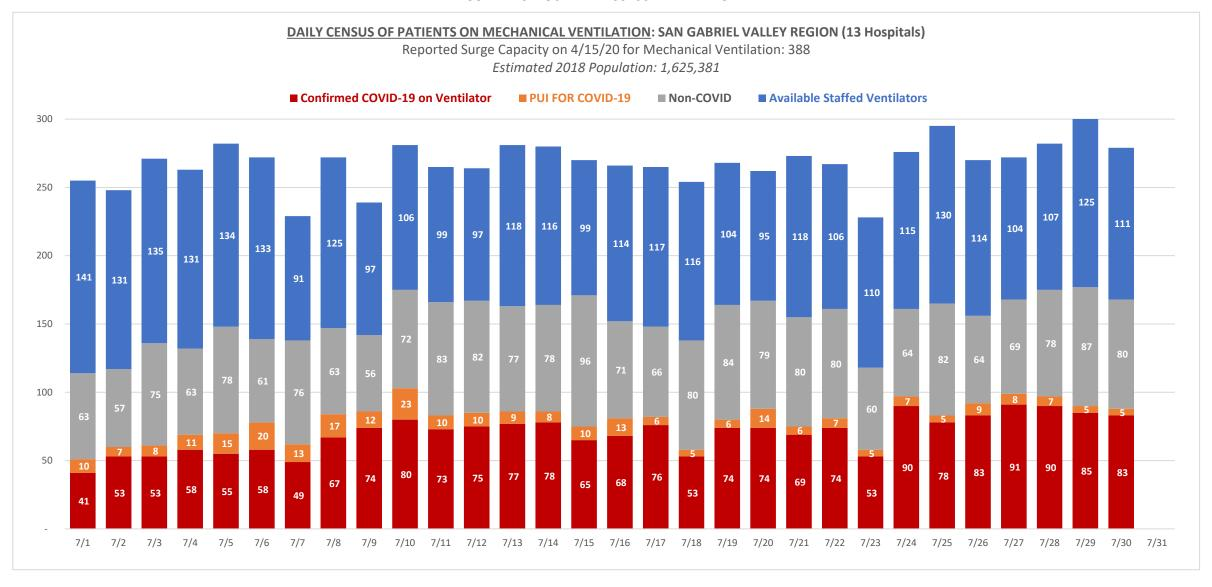
Data Source: ReddiNet Daily Hospital COVID Assessment Poll, and Snowflake CHA/CDPH

This is self reported data subject to error, represents 70 designated 9-1-1 receiving hospitals.

Surge Capacity - hospitals can flex additional beds to serve ICU/Isolation patients as needed.

Several large hospitals that do not routinely receive 9-1-1 transports also have additional beds that would increase bed capacity in the system.

CHART 4B-SG



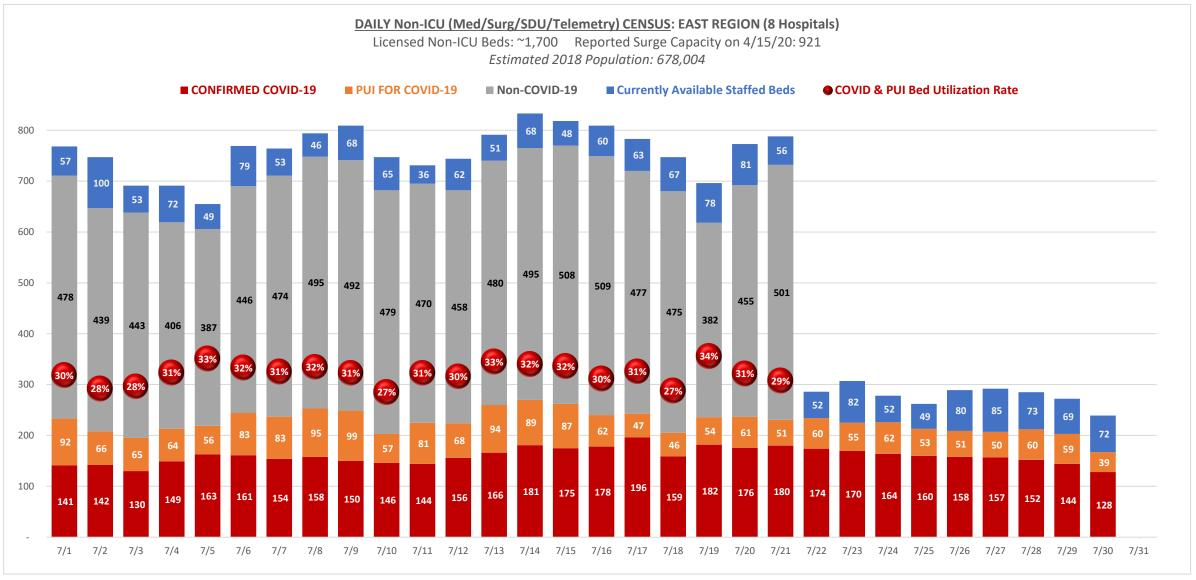
Data Source: ReddiNet Daily Hospital COVID Assessment Poll, and Snowflake CHA/CDPH

This is self reported data subject to error, represents 70 designated 9-1-1 receiving hospitals.

Surge Capacity - hospitals can flex additional beds to serve ICU/Isolation patients as needed.

Several large hospitals that do not routinely receive 9-1-1 transports also have additional beds that would increase bed capacity in the system.

CHART 4C-SG

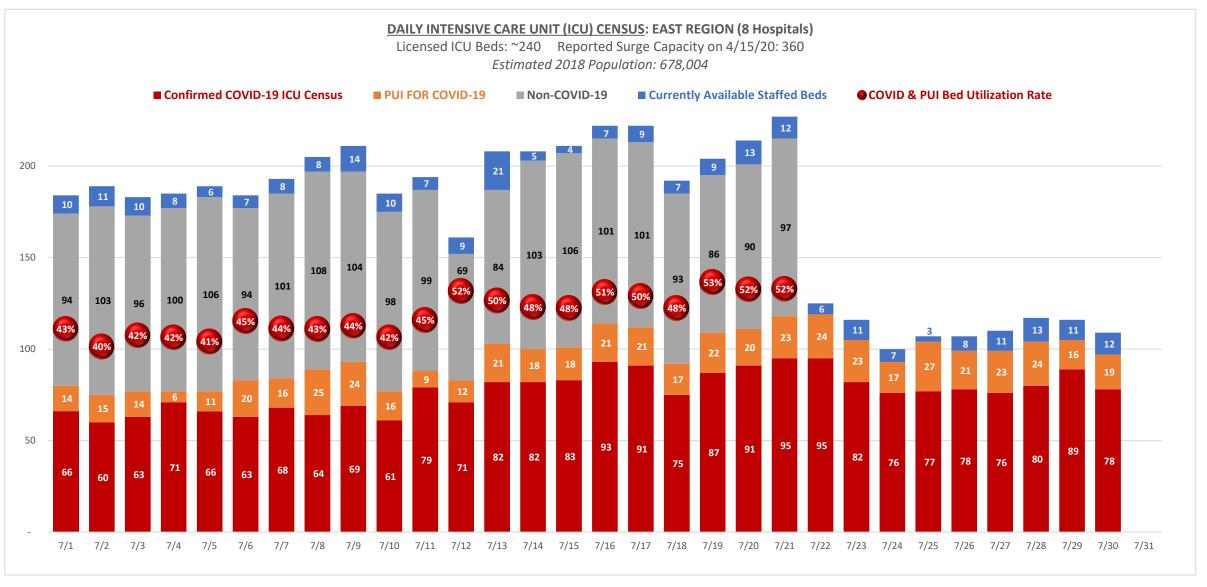


Data Source: ReddiNet Daily Hospital COVID Assessment Poll, and Snowflake CHA/CDPH

CHART 5A-ER

This is self reported data subject to error, represents 70 designated 9-1-1 receiving hospitals.

Surge Capacity - hospitals can flex additional beds to serve ICU/Isolation patients as needed.



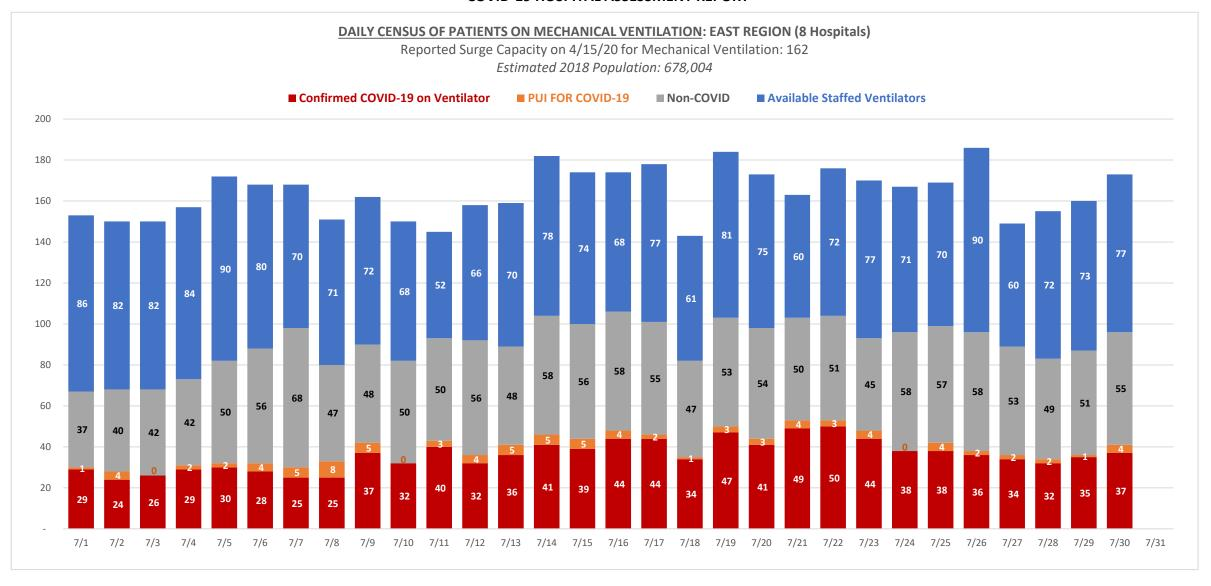
Data Source: ReddiNet Daily Hospital COVID Assessment Poll, and Snowflake CHA/CDPH

This is self reported data subject to error, represents 70 designated 9-1-1 receiving hospitals.

Surge Capacity - hospitals can flex additional beds to serve ICU/Isolation patients as needed.

Several large hospitals that do not routinely receive 9-1-1 transports also have additional beds that would increase bed capacity in the system.

CHART 5B-ER



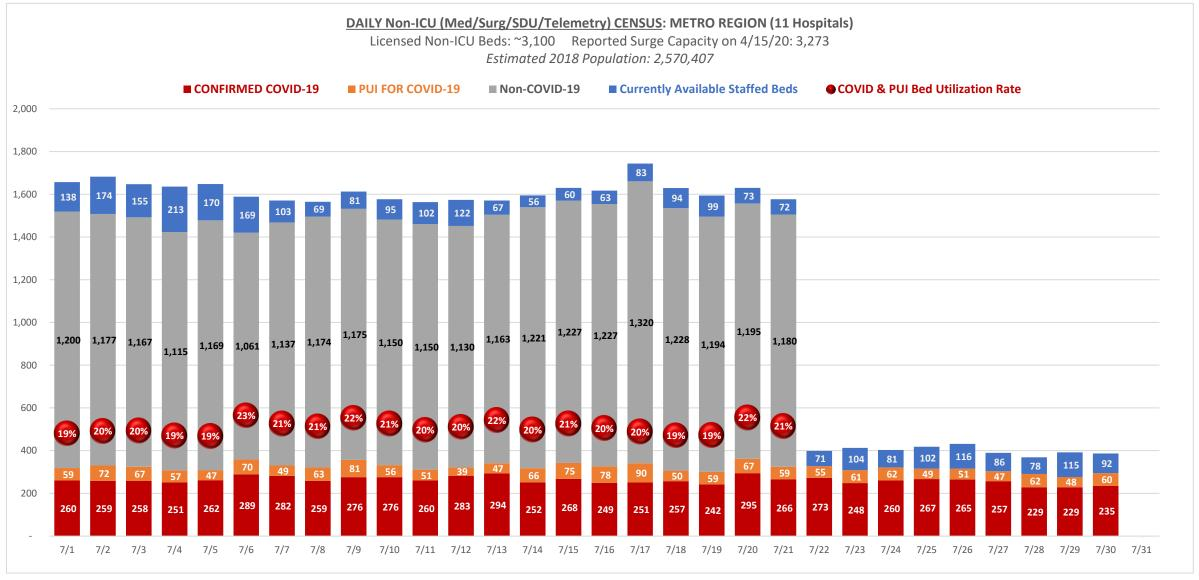
Data Source: ReddiNet Daily Hospital COVID Assessment Poll, and Snowflake CHA/CDPH

This is self reported data subject to error, represents 70 designated 9-1-1 receiving hospitals.

Surge Capacity - hospitals can flex additional beds to serve ICU/Isolation patients as needed.

Several large hospitals that do not routinely receive 9-1-1 transports also have additional beds that would increase bed capacity in the system.

CHART 5C-ER

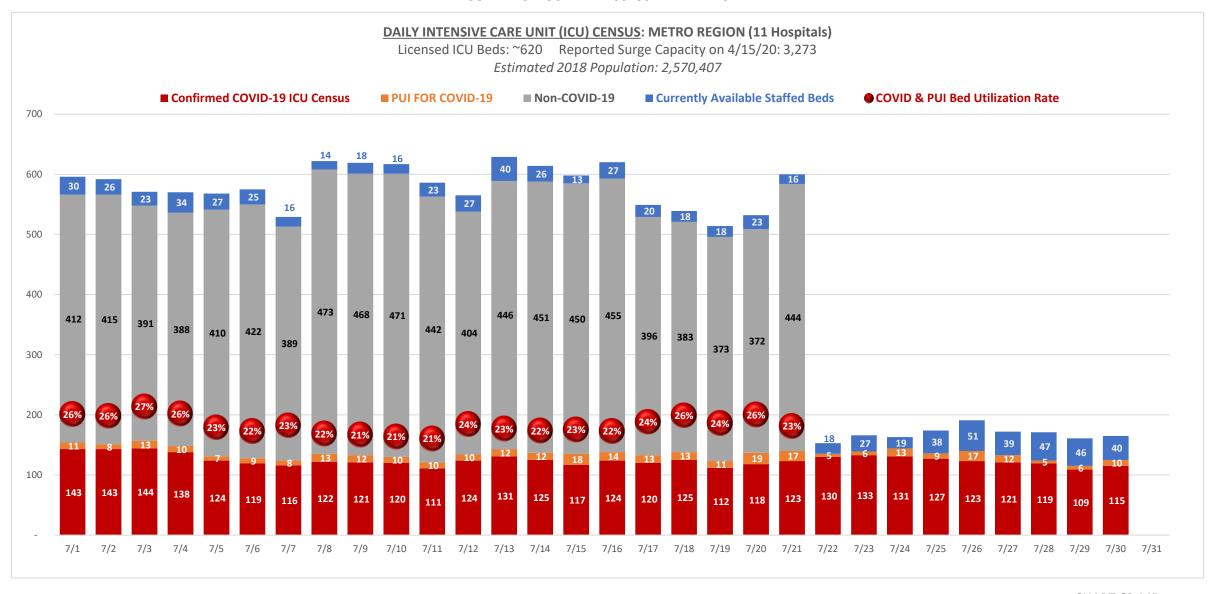


Data Source: ReddiNet Daily Hospital COVID Assessment Poll, and Snowflake CHA/CDPH

CHART 6A-MR

This is self reported data subject to error, represents 70 designated 9-1-1 receiving hospitals.

Surge Capacity - hospitals can flex additional beds to serve ICU/Isolation patients as needed.



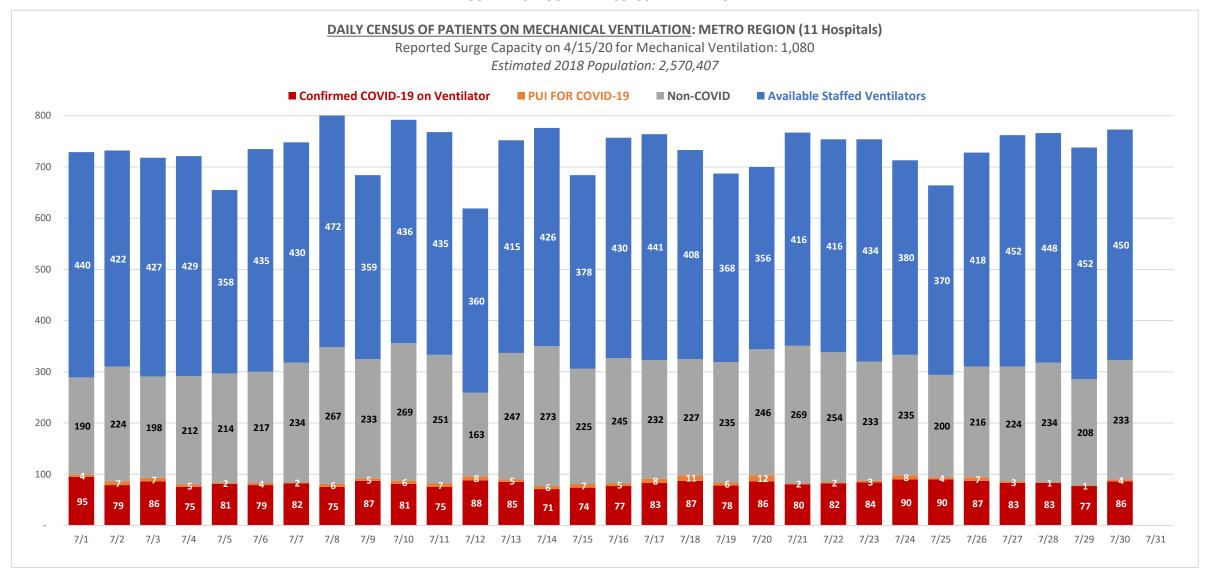
Data Source: ReddiNet Daily Hospital COVID Assessment Poll, and Snowflake CHA/CDPH

This is self reported data subject to error, represents 70 designated 9-1-1 receiving hospitals.

Surge Capacity - hospitals can flex additional beds to serve ICU/Isolation patients as needed.

Several large hospitals that do not routinely receive 9-1-1 transports also have additional beds that would increase bed capacity in the system.

CHART 6B-MR



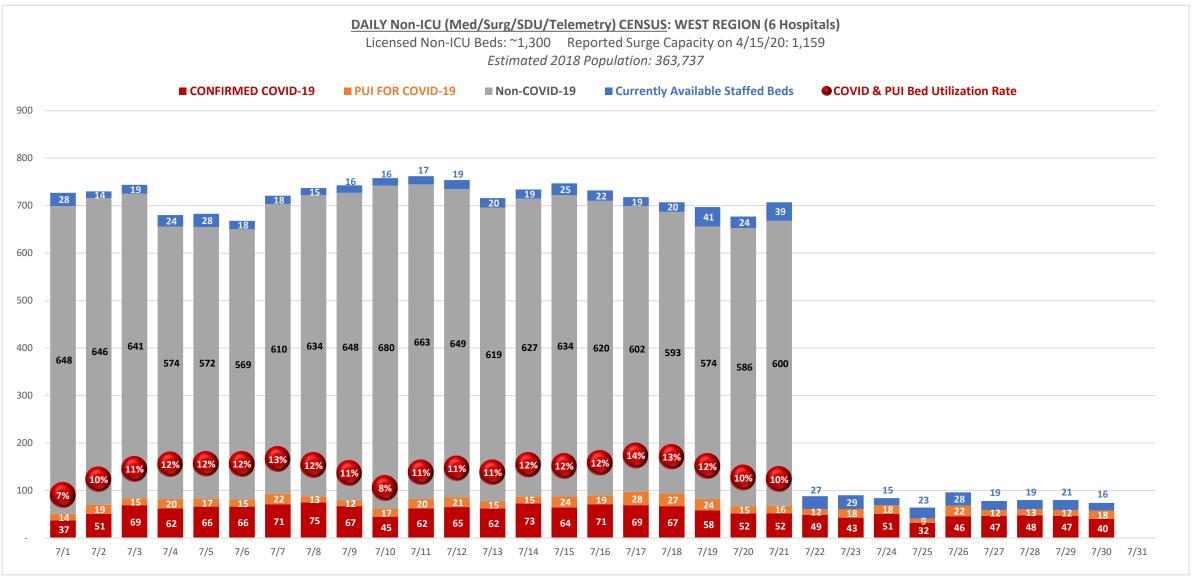
Data Source: ReddiNet Daily Hospital COVID Assessment Poll, and Snowflake CHA/CDPH

This is self reported data subject to error, represents 70 designated 9-1-1 receiving hospitals.

Surge Capacity - hospitals can flex additional beds to serve ICU/Isolation patients as needed.

Several large hospitals that do not routinely receive 9-1-1 transports also have additional beds that would increase bed capacity in the system.

CHART 6C-MR

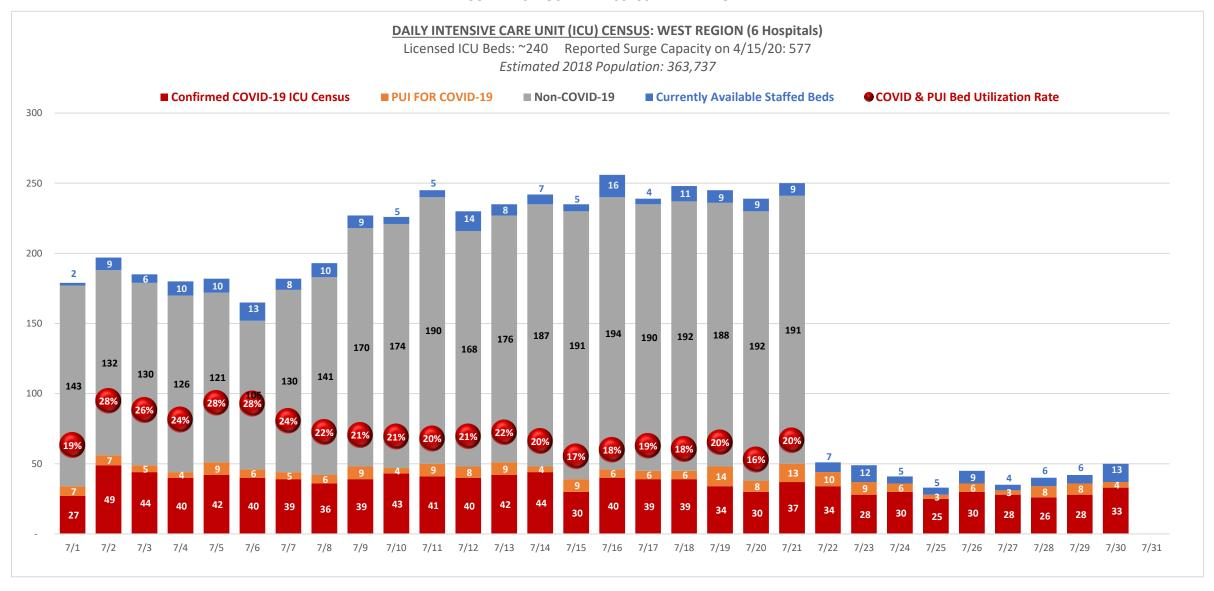


Data Source: ReddiNet Daily Hospital COVID Assessment Poll, and Snowflake CHA/CDPH

CHART 7A-WR

This is self reported data subject to error, represents 70 designated 9-1-1 receiving hospitals.

Surge Capacity - hospitals can flex additional beds to serve ICU/Isolation patients as needed.



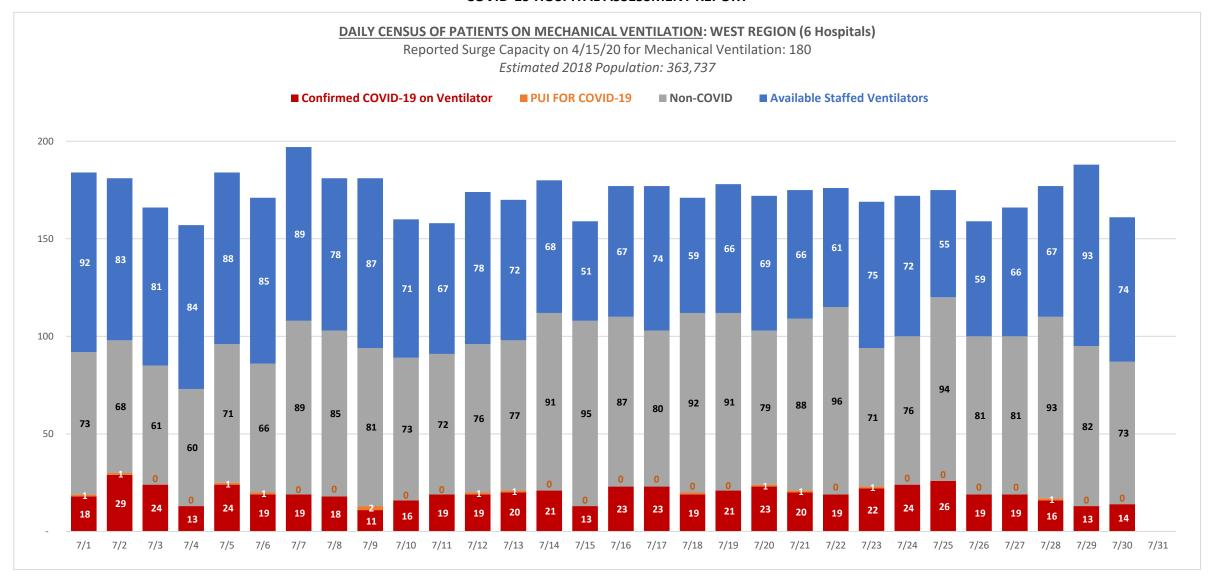
Data Source: ReddiNet Daily Hospital COVID Assessment Poll, and Snowflake CHA/CDPH

This is self reported data subject to error, represents 70 designated 9-1-1 receiving hospitals.

Surge Capacity - hospitals can flex additional beds to serve ICU/Isolation patients as needed.

Several large hospitals that do not routinely receive 9-1-1 transports also have additional beds that would increase bed capacity in the system.

CHART 7B-WR



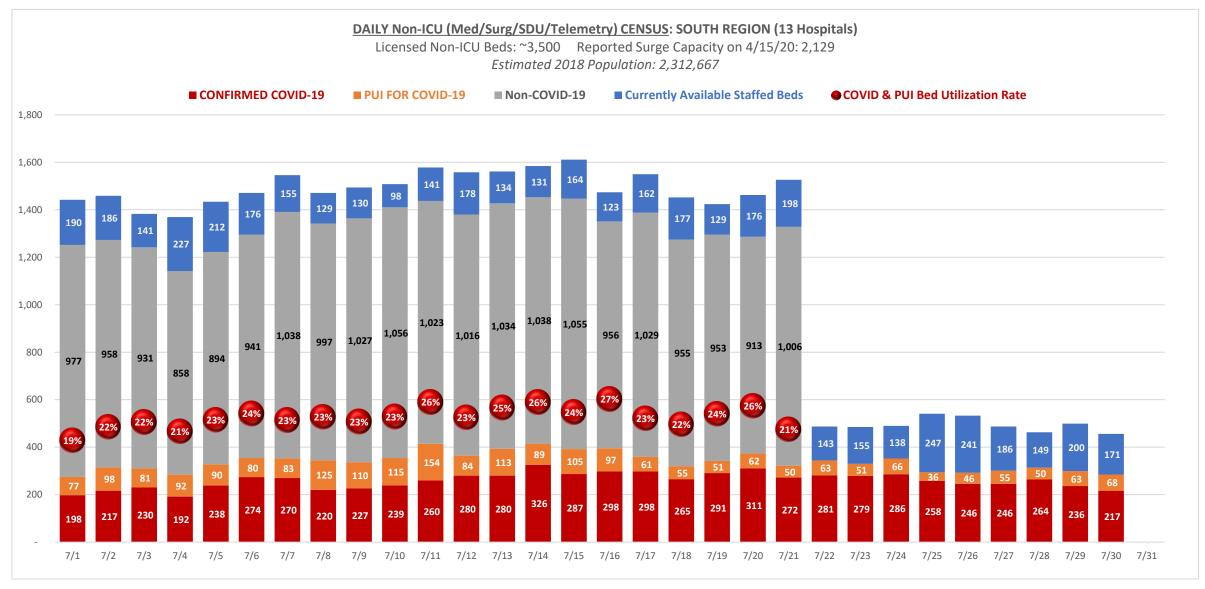
Data Source: ReddiNet Daily Hospital COVID Assessment Poll, and Snowflake CHA/CDPH

This is self reported data subject to error, represents 70 designated 9-1-1 receiving hospitals.

Surge Capacity - hospitals can flex additional beds to serve ICU/Isolation patients as needed.

Several large hospitals that do not routinely receive 9-1-1 transports also have additional beds that would increase bed capacity in the system.

CHART 7C-WR

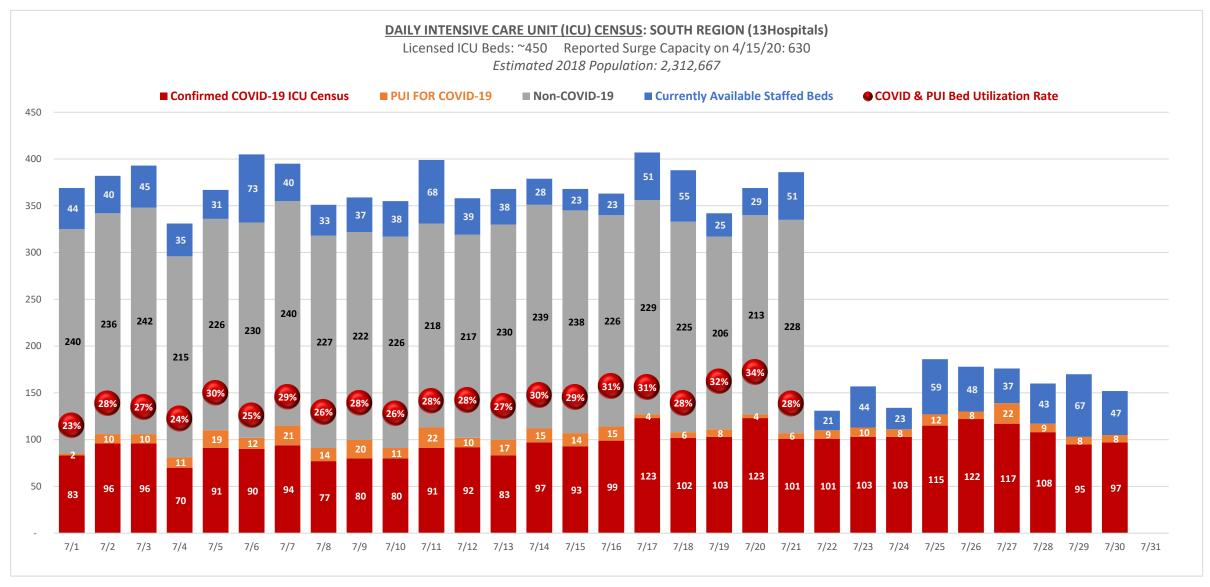


Data Source: ReddiNet Daily Hospital COVID Assessment Poll, and Snowflake CHA/CDPH

CHART 8A-SR

This is self reported data subject to error, represents 70 designated 9-1-1 receiving hospitals.

Surge Capacity - hospitals can flex additional beds to serve ICU/Isolation patients as needed.



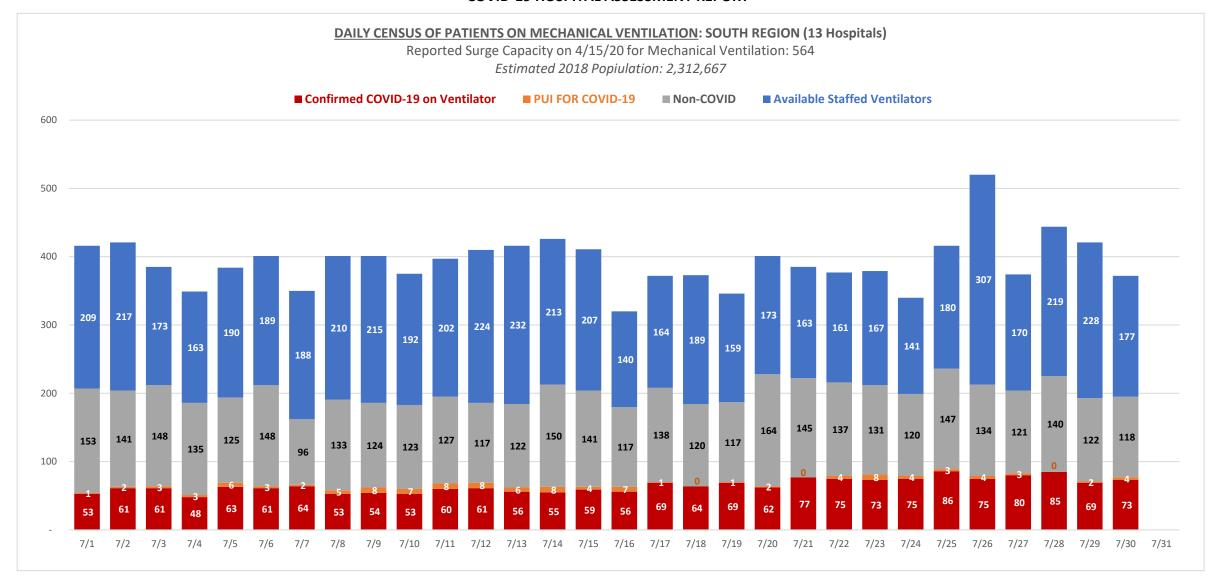
Data Source: ReddiNet Daily Hospital COVID Assessment Poll, and Snowflake CHA/CDPH

This is self reported data subject to error, represents 70 designated 9-1-1 receiving hospitals.

Surge Capacity - hospitals can flex additional beds to serve ICU/Isolation patients as needed.

Several large hospitals that do not routinely receive 9-1-1 transports also have additional beds that would increase bed capacity in the system.

CHART 8B-SR



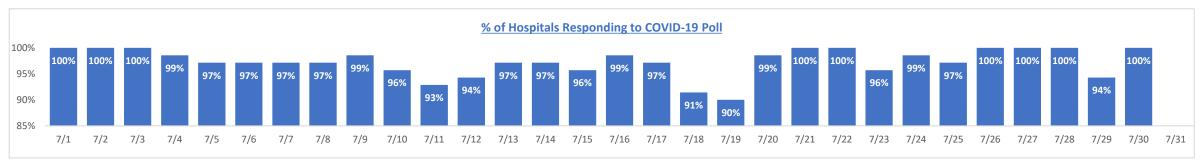
Data Source: ReddiNet Daily Hospital COVID Assessment Poll, and Snowflake CHA/CDPH

This is self reported data subject to error, represents 70 designated 9-1-1 receiving hospitals.

Surge Capacity - hospitals can flex additional beds to serve ICU/Isolation patients as needed.

Several large hospitals that do not routinely receive 9-1-1 transports also have additional beds that would increase bed capacity in the system.

CHART 8C-SR



ANTELOPE VALLEY (AV) - NEWHALL REGION

Estimated 2018 Population: 683,792
Antelope Valley Hospital
Henry Mayo Newhall Hospital

Palmdale Regional Medical Center

SAN FERNANDO (SF) VALLEY REGION

Estimated 2018 Population: 2,050,913

Adventist Health Glendale

Dignity Health-Glendale Mem. Hosp.& Health Ctr. Dignity Health-Northridge Hospital Medical Center

Encino Hospital Medical Center

Kaiser Foundation - Panorama City

Kaiser Foundation - Woodland Hills

LAC Olive Medical Center

Mission Community Hospital

Pacifica Hospital of the Valley

Providence Holy Cross Medical Center

Providence Saint Joseph Medical Center

Providence Tarzana Medical Center

Sherman Oaks Hospital

USC Verdugo Hills Medical Center

Valley Presbyterian Hospital

West Hills Hospital and Medical Center

SAN GABRIEL (SG) VALLEY REGION

Estimated 2018 Population: 1,625,381

Alhambra Hospital

Emanate Health Foothill Prebyterian Hospital Emanate Health Inter-Community Campus

Emanate Health Queen of the Valley Hospital

Garfield Medical Center

Greater El Monte Community Hospital

Huntington Hospital

Kaiser Foundation Hospital - Baldwin Park

Methodist Hospital of Southern California

Monterey Park Hospital

Pomona Valley Hospital Medical Center

San Dimas Community Hospital
San Gabriel Valley Medical Center

EAST REGION

Estimated 2018 Population: 678,004

Beverly Hospital

Coast Plaza Hospital

Kaiser Foundation Hospital - Downey

Lakewood Regional Medical Center

Norwalk Community Hospital

PIH Health- Downey

PIH Health - Whittier

Whittier Hospital Medical Center

METRO REGION

Estimated 2018 Population: 2,570,407

Adventist Health White Memorial

Cedars Sinai Medical Center

Children's Hospital Los Angeles

Community Hospital of Huntington Park

Dignity Health-California Hospital

East Los Angeles Doctors Hospital

Good Samaritan Hospital

Hollywood Presbyterian Medical Center

Kaiser Foundation Hospital - Los Angeles

LAC+USC Medical Center

Olympia Medical Center

SOUTH REGION

Estimated 2018 Population: 2,312,667

Catalina Island Medical Center

Centinela Hospital Medical Center

College Medical Center

Dignity Health-St. Mary Medical Center

Kaiser Foundation Hospital - South Bay

LAC Harbor-UCLA Medical Center

Martin Luther King, Jr. Community Hosp.

Memorial Hospital of Gardena

MemorialCare Long Beach Medical Center

Providence LCM - Torrance

Providence LCM - San Pedro

St. Francis Medical Center

Torrance Memorial Medical Center

WEST REGION

Estimated 2018 Population: 363,737

Cedars Sinai Marina Del Rey Hospital

Kaiser Foundation Hospital - West Los Angeles

Providence Saint John's Health Center

Ronald Reagan UCLA Medical Center

Santa Monica - UCLA Medical Center

Southern California Hospital at Culver City