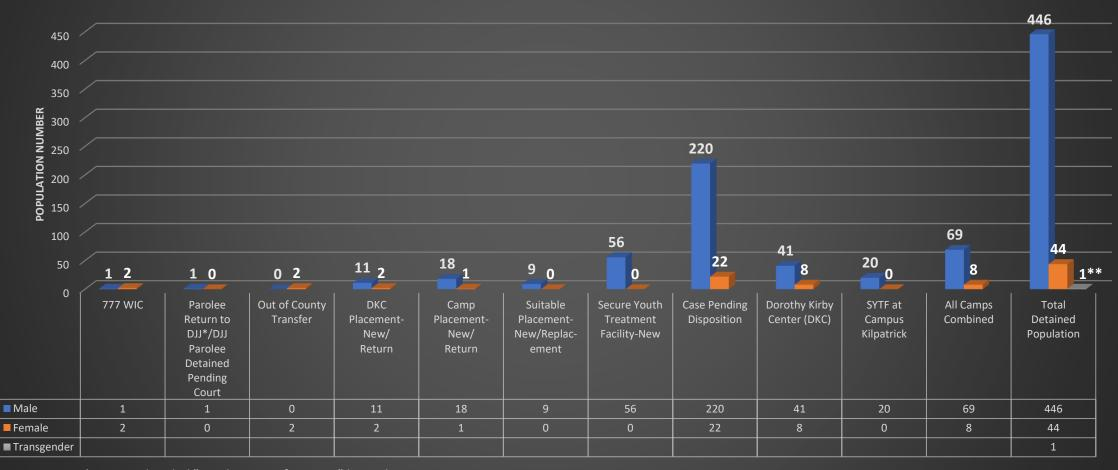
## County of Los Angeles Probation Department Detention and Residential Treatment Services Bureaus Population Statistics At-A-Glance June 28, 2023

**Total Population: 491** 



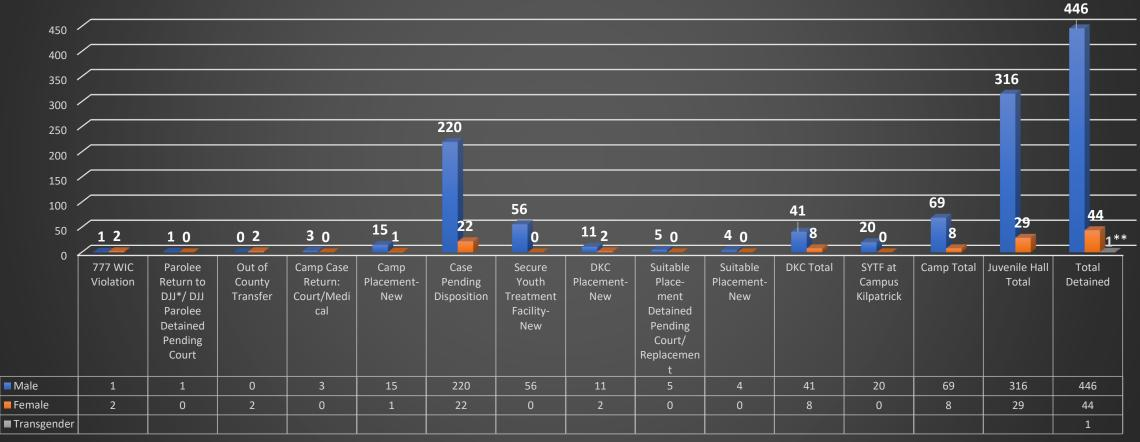
<sup>\*</sup> Previously titled "Pending Transfer to DJJ" by Probation

<sup>\*\*</sup>To protect youth privacy, identification is limited to "Total Detained Population"

### County of Los Angeles Probation Department Detention and Residential Treatment Services Bureaus

Population Statistics
June 28, 2023

**Total Population: 491** 

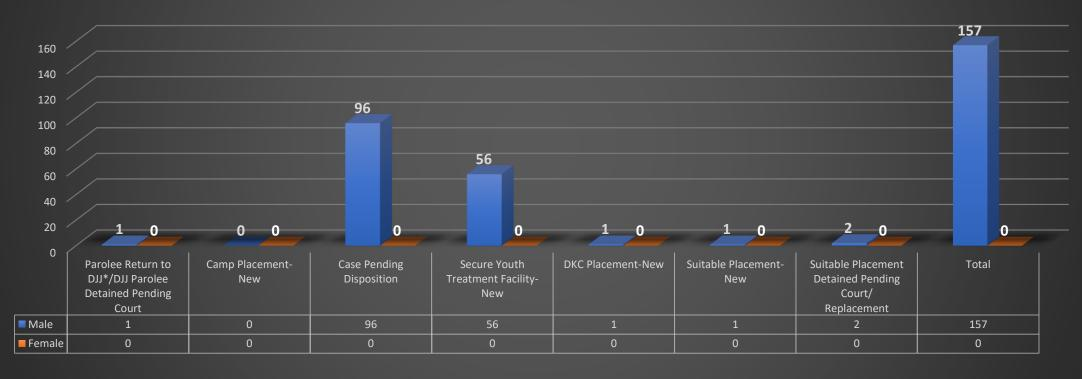


<sup>\*</sup> Previously titled "Pending Transfer to DJJ" and "DJJ New Juvenile" by Probation

<sup>\*\*</sup>To protect youth privacy, identification is limited to "Total Detained"

#### County of Los Angeles Probation Department Barry J. Nidorf Juvenile Hall Population Statistics June 28, 2023

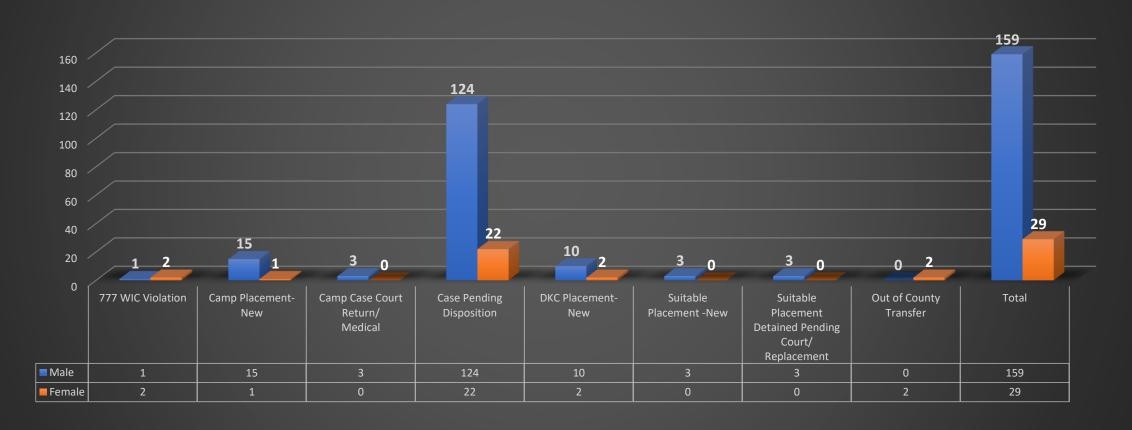
Total Population: 157
Facility Rated Capacity: 584



<sup>\*</sup> Previously titled "Pending Transfer to DJJ" and "DJJ New Juvenile" by Probation

#### County of Los Angeles Probation Department Central Juvenile Hall Population Statistics June 28, 2023

Total Population: 188
Facility Rated Capacity: 800



# County of Los Angeles Probation Department Residential Treatment Services Bureau Population Statistics June 28, 2023 Total Population: 146

