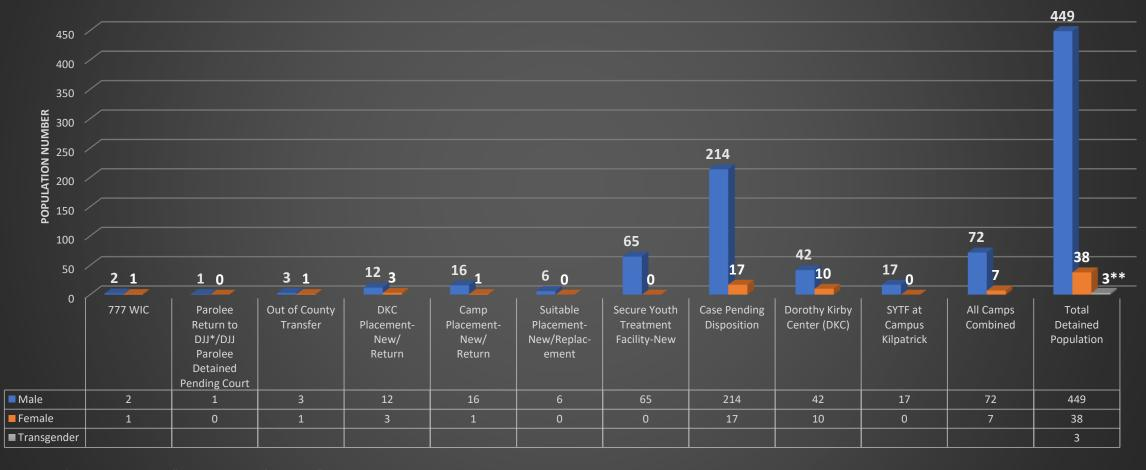
County of Los Angeles Probation Department Detention and Residential Treatment Services Bureaus Population Statistics At-A-Glance May 31, 2023

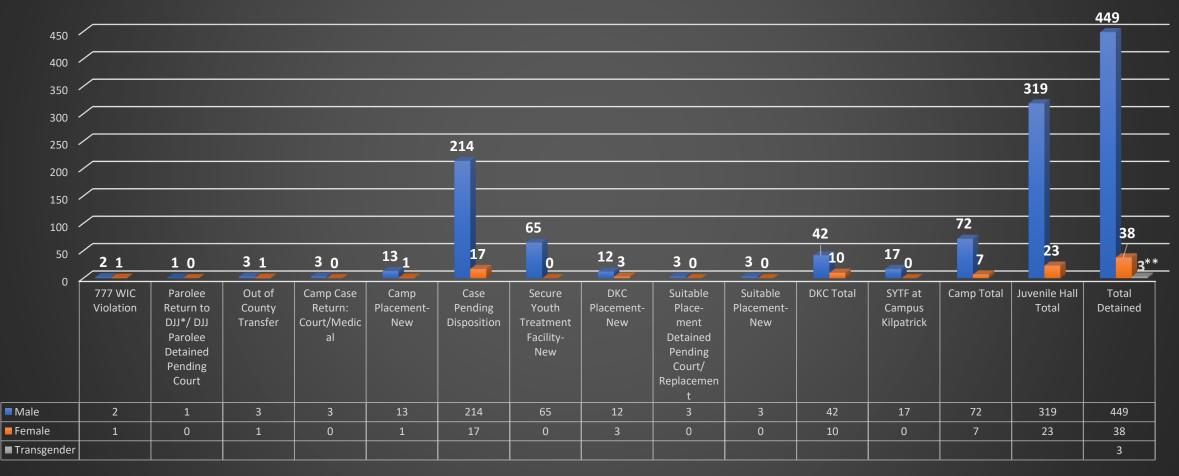
Total Population: 490



^{*} Previously titled "Pending Transfer to DJJ" by Probation

^{**}To protect youth privacy, identification is limited to "Total Detained Population"

County of Los Angeles Probation Department Detention and Residential Treatment Services Bureaus Population Statistics May 31, 2023 Total Population: 490

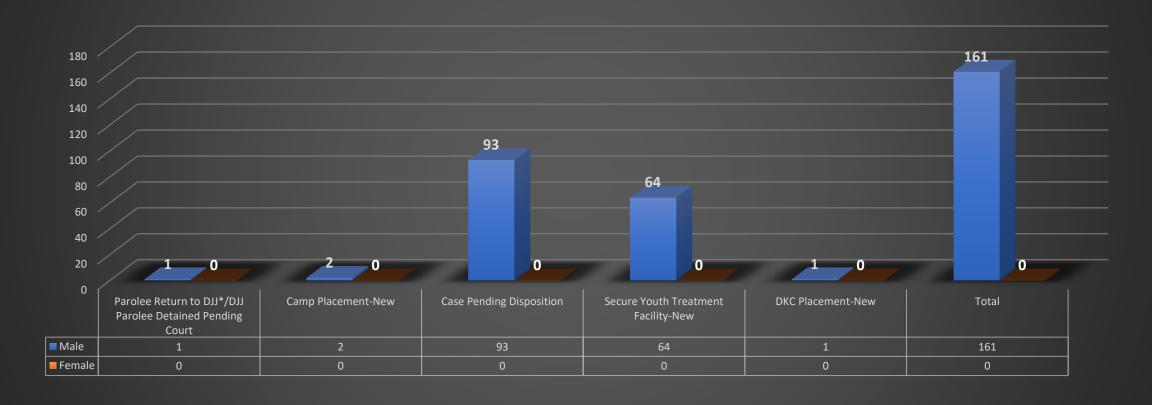


^{*} Previously titled "Pending Transfer to DJJ" and "DJJ New Juvenile" by Probation

^{**}To protect youth privacy, identification is limited to "Total Detained"

County of Los Angeles Probation Department Barry J. Nidorf Juvenile Hall Population Statistics May 31, 2023

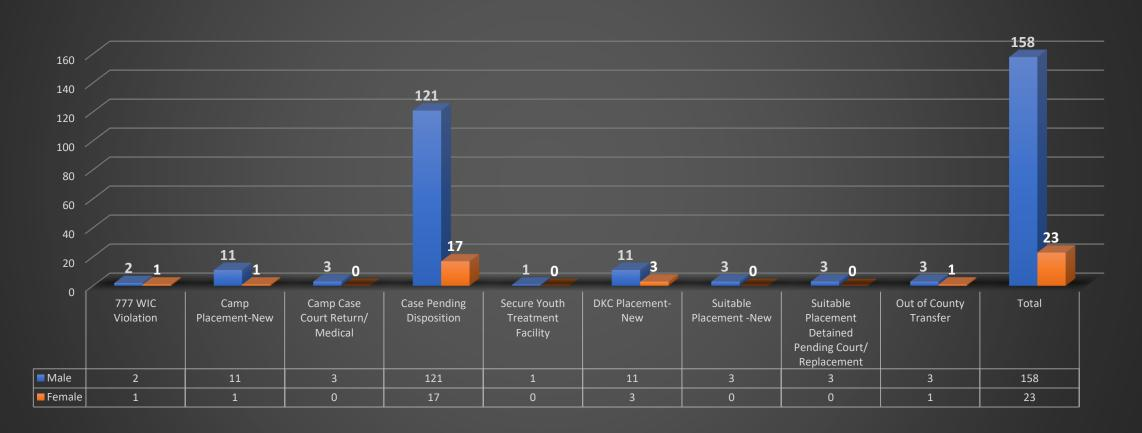
Total Population: 161
Facility Rated Capacity: 584



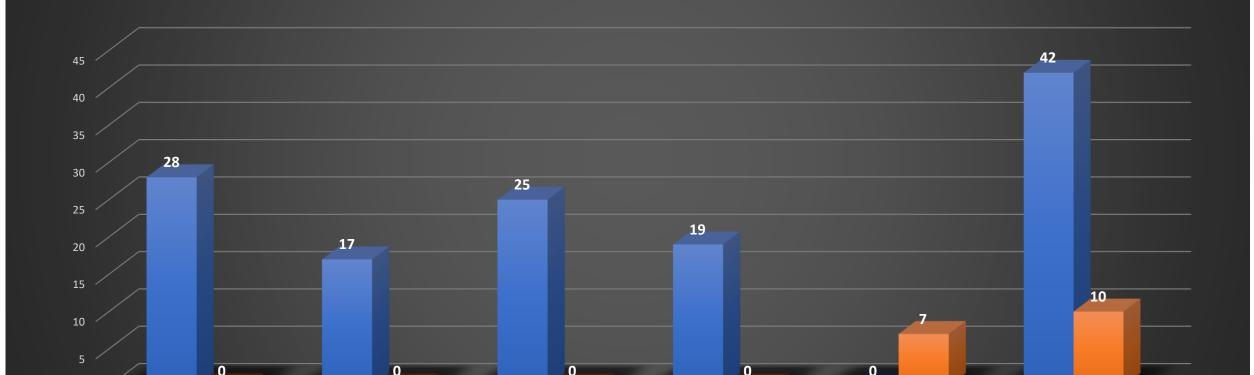
^{*} Previously titled "Pending Transfer to DJJ" and "DJJ New Juvenile" by Probation

County of Los Angeles Probation Department Central Juvenile Hall Population Statistics May 31, 2023

Total Population: 181
Facility Rated Capacity: 800



County of Los Angeles Probation Department Residential Treatment Services Bureau Population Statistics May 31, 2023 Total Population: 148



Camp Rockey

Camp Scott

Cottage)

(DKC

Dorothy Kirby Center (DKC)

Camp Paige

Camp Afflerbaugh

SYTF at Kilpatrick