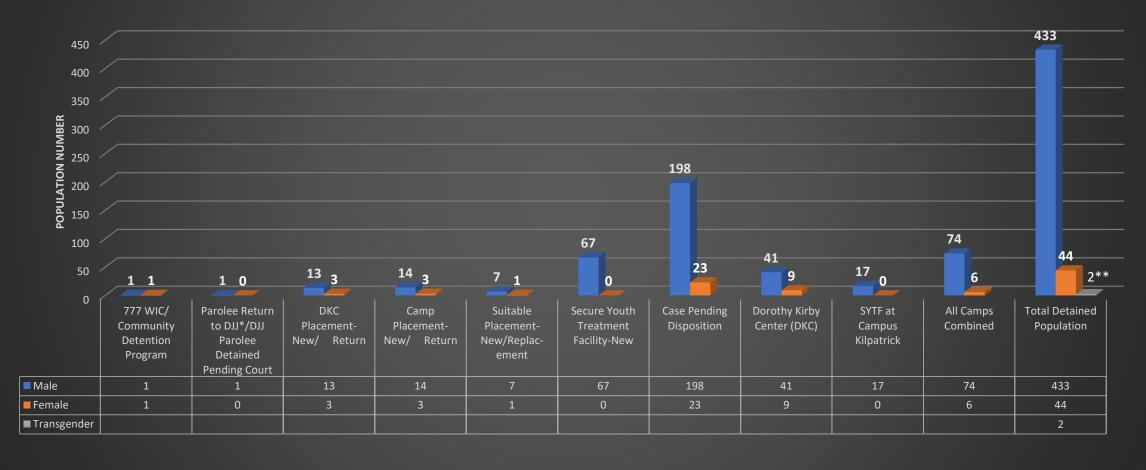
## County of Los Angeles Probation Department Detention and Residential Treatment Services Bureaus Population Statistics At-A-Glance April 26, 2023

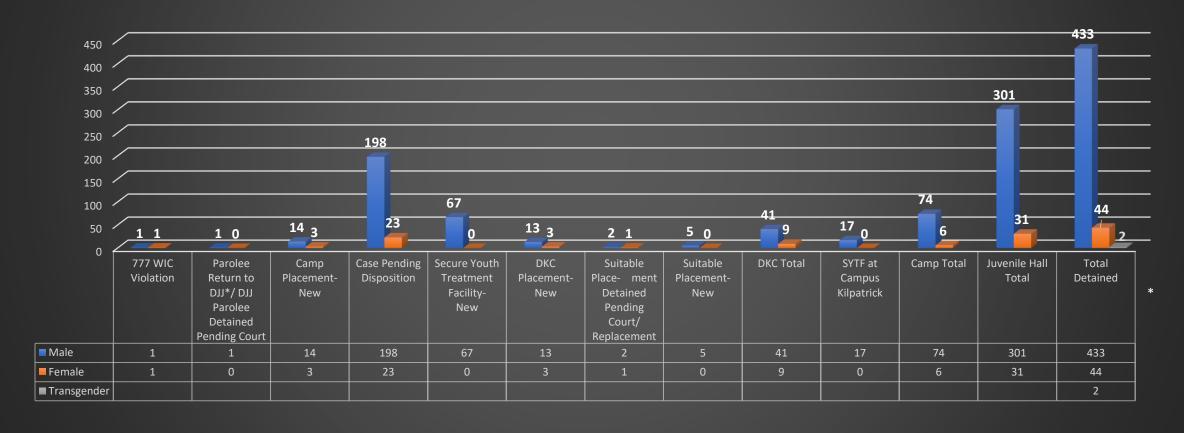
**Total Population: 479** 



<sup>\*</sup> Previously titled "Pending Transfer to DJJ" by Probation

<sup>\*\*</sup>To protect youth privacy, identification is limited to "Total Detained Population"

# County of Los Angeles Probation Department Detention and Residential Treatment Services Bureaus Population Statistics April 26, 2023 Total Population: 479

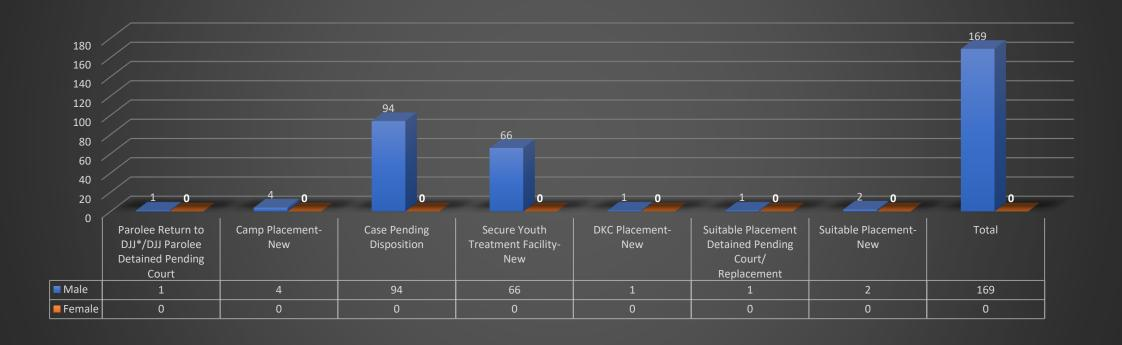


<sup>\*</sup> Previously titled "Pending Transfer to DJJ" and "DJJ New Juvenile" by Probation

<sup>\*\*</sup>To protect youth privacy, identification is limited to "Total Detained"

### County of Los Angeles Probation Department Barry J. Nidorf Juvenile Hall Population Statistics April 26, 2023

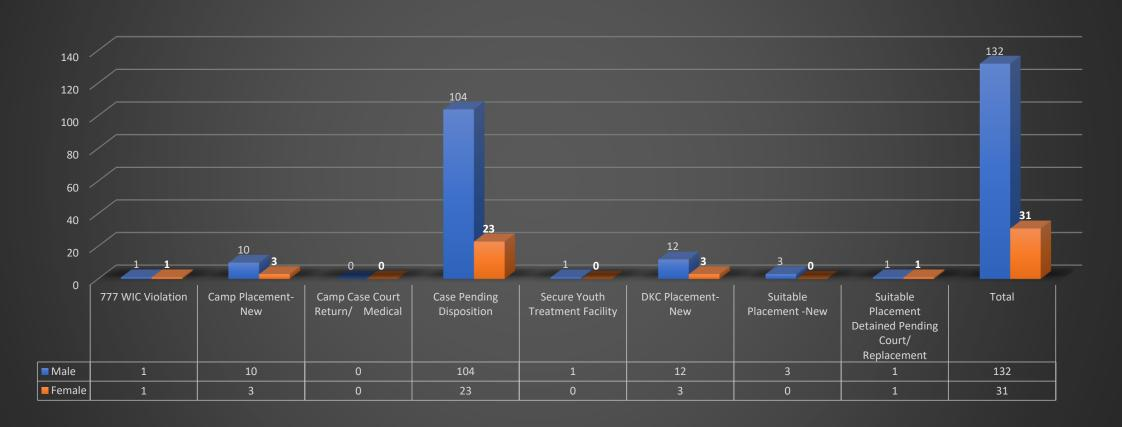
**Total Population: 169**Facility Rated Capacity: 584



<sup>\*</sup> Previously titled "Pending Transfer to DJJ" and "DJJ New Juvenile" by Probation

### County of Los Angeles Probation Department Central Juvenile Hall Population Statistics April 26, 2023

Total Population: 163
Facility Rated Capacity: 800



#### County of Los Angeles Probation Department Central Juvenile Hall Population Statistics April 26, 2023

Total Population: 163
Facility Rated Capacity: 800

