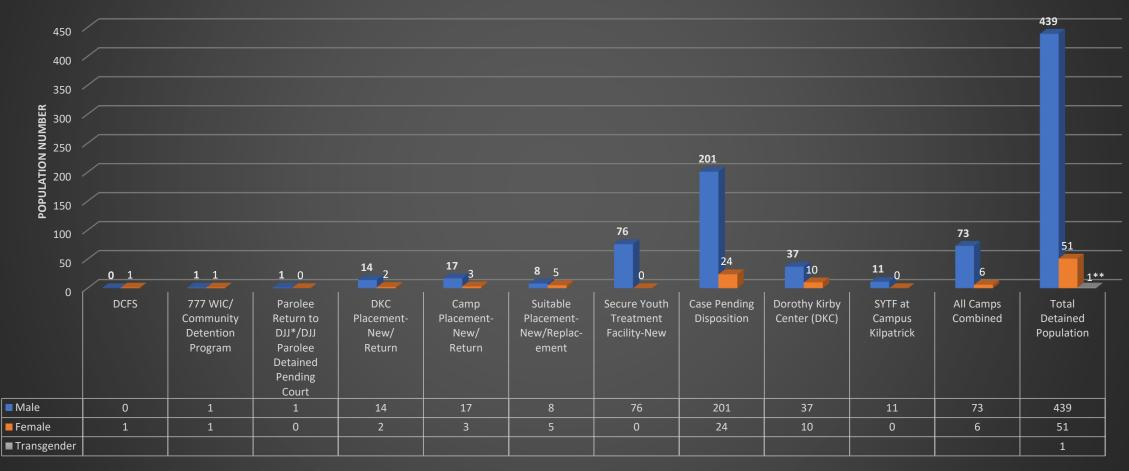
County of Los Angeles Probation Department Detention and Residential Treatment Services Bureaus Population Statistics At-A-Glance March 29, 2023

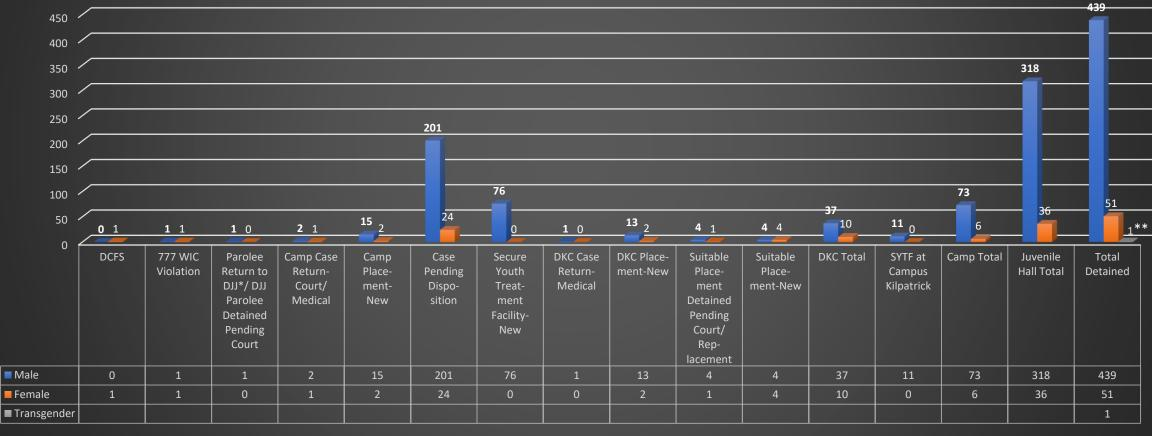
Total Population: 491



^{*} Previously titled "Pending Transfer to DJJ" by Probation

^{**}To protect youth privacy, identification is limited to "Total Detained Population"

County of Los Angeles Probation Department Detention and Residential Treatment Services Bureaus Population Statistics March 29, 2023 Total Population: 491

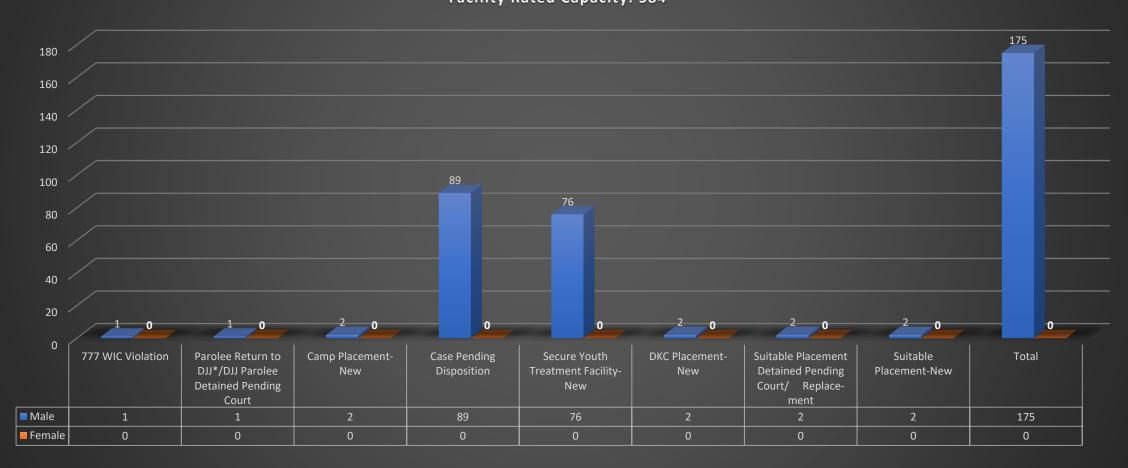


^{*} Previously titled "Pending Transfer to DJJ" and "DJJ New Juvenile" by Probation

^{**}To protect youth privacy, identification is limited to "Total Detained"

County of Los Angeles Probation Department Barry J. Nidorf Juvenile Hall Population Statistics March 29, 2023

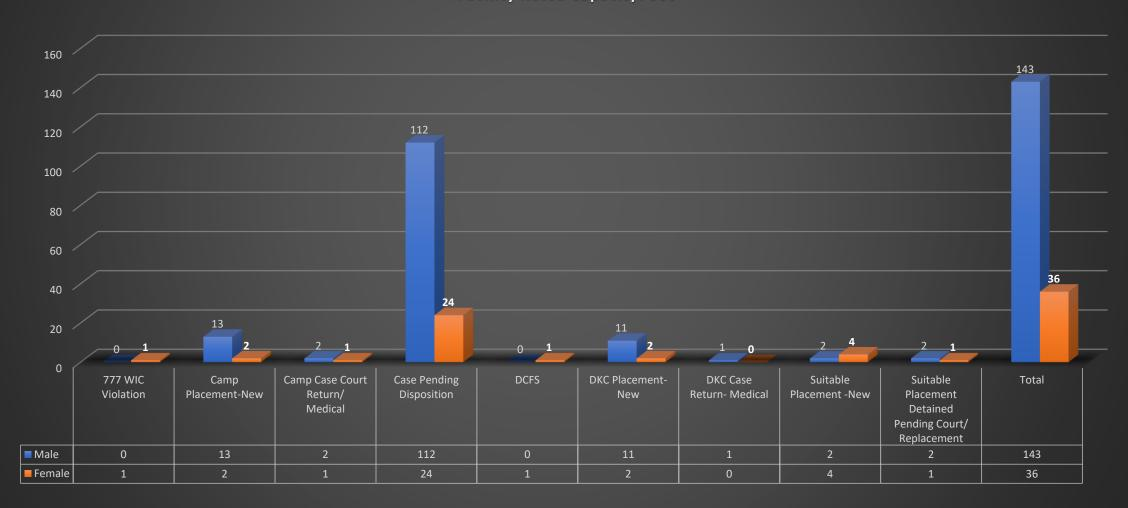
Total Population: 175
Facility Rated Capacity: 584



^{*} Previously titled "Pending Transfer to DJJ" and "DJJ New Juvenile" by Probation

County of Los Angeles Probation Department Central Juvenile Hall Population Statistics March 29, 2023

Total Population: 179
Facility Rated Capacity: 800



County of Los Angeles Probation Department Residential Treatment Services Bureau Population Statistics March 29, 2023

Total Population: 137

