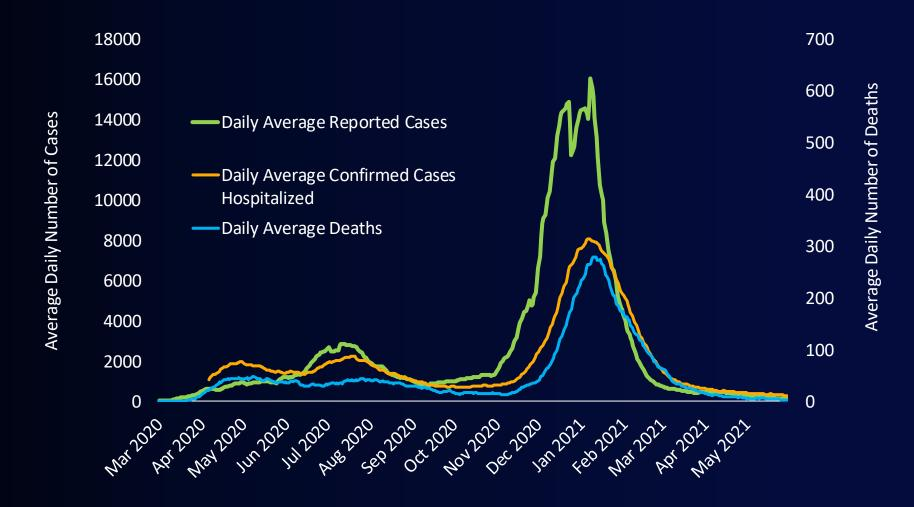
Los Angeles County Board of Supervisors June 8, 2021 Set Item 1

Barbara Ferrer, PhD, MPH, MEd Director, Department of Public Health

Daily Number of COVID-19 Cases and Hospitalizations by Episode Date and Deaths by Date of Death – March 1, 2020 to May 30, 2021





LA County's Current Status

Adjusted Cases (per 100K)	Positivity Rate	Positivity Rate Lowest HPI
0.7	0.4%	0.4%

LA County remains in the Yellow Tier.

COVID-19 Vaccine Update As of June 4, 2021

Total Doses Administered	9,619,024	
First Doses	5,501,512	
Second Doses	4,117,512	
LAC Residents with 1 Dose	5,400,962 – 65%	
LAC Residents 16+ fully vaccinated	4,508,042 – 54%	
LAC residents 65+ fully vaccinated	1,013,131 – 74%	

Cumulative Percent of Population who have Received at Least 1 Dose of Vaccine, by Week and Age Group

Age Group	May 04, 2021	June 04, 2021	Relative % Increase
16-17	33.8	46.3	37.0%
18-29	44.6	51.8	16.1%
30-49	54.5	61.0	11.9%
50-64	65.0	70.1	7.9%
65-79	86.6	89.3	3.1%
80 +	73.7	75.7	2.7%



Percent of Racial and Ethnic Groups' Age 16+ Population Who Have Received At Least 1 Dose of Vaccine As of June 4, 2021

Race/Ethnicity	# >=16 With At Least 1 Dose Vaccine	# Residents In >=16 Group	% >=16 With At Least 1 Dose Vaccine
Black/African American	288,738	687,786	42.0%
Latinx	1,916,279	3,820,286	50.2%
American Indian/Alaska Native *	11,926	20,310	58.7%
Asian	897,542	1,236,719	72.6%
White	1,492,096	2,362,512	63.2%
Native Hawaiian / Pacific Islander†	22,299	19,694	113.2%
Multi-Race†	79,220		
Other†	543,041		
Unknown	149,821		
Total	5,400,962	8,325,496	64.9%

^{*}Likely an overestimate due to inclusion of multiracial people



6/8/2021

[†] Multi-Race and Other not calculated due to inaccurate estimates.

[†] NHOPI estimates not reliable due to high likelihood of inaccuracies

Percent of Racial and Ethnic Groups' Age 65+ Population Who Have Received At Least 1 Dose of Vaccine As of June 4, 2021

Race/Ethnicity	# >=65 With At Least 1 Dose Vaccine	# Residents In >=65 Group	% >=65 With At Least 1 Dose Vaccine
Black/African American	80,064	123,433	64.9%
Latinx	300,839	406,155	74.1%
American Indian/Alaska Native*	2,485	3738	66.5%
Asian	203,986	259,133	78.7%
White	435,083	556,057	78.2%
Native Hawaiian / Pacific Islander†	4,246	2833	149.9%
Multi-Race†	20,946		
Other†	107,086		
Unknown	23,468		
Total	1,178,203	1,373,617	85.8%

^{*}Likely an overestimate due to inclusion of multiracial people



[†] Multi-Race and Other not calculated due to inaccurate estimates.

[†] NHOPI estimates not reliable due to high likelihood of inaccuracies

Who isn't getting vaccinated? Percent of LA County Residents With At Least 1 Dose of Vaccine as of May 28, 2021

	12-15	16-17	18-29	30-49	50-64	65-79	80+
Black/African American	10	21	24	35	49	66	59
Latinx	12	32	37	45	61	75	57
American Indian/Alaska Native	23	41	53	61	54	71	66
White	28	51	54	60	58	82	71
Asian	34	67	70	69	71	82	66



Two-Week Case Incidence, Hospitalization, and Death Rates per 100,000 People and Cumulative Percent Vaccinated by Race/Ethnicity May 9 - May 22, 2021

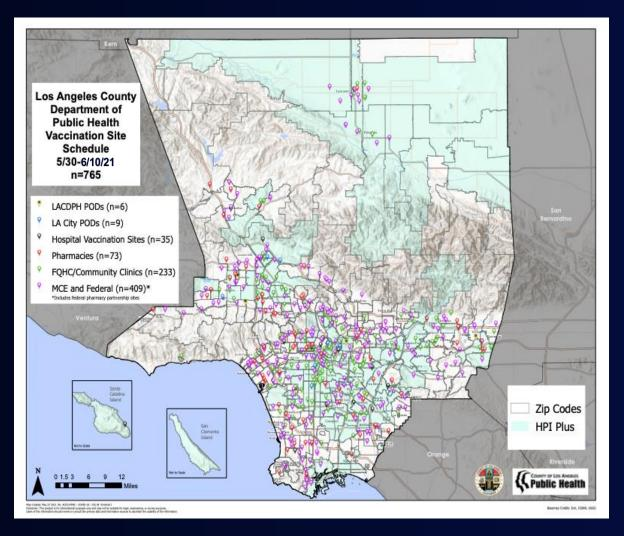
Race/ Ethnicity	Case Incidence Rate	Hospitalization Rate	Death Rate	% With ≥1 Vaccine
Black	37	7.98	0.74	41%
Latino	22	6.57	0.62	48%
White	17	4.18	0.34	63%
Asian	8	1.46	0.28	71%



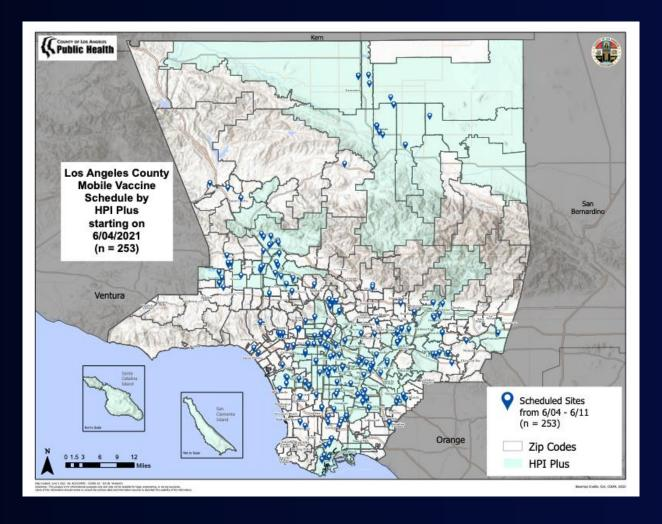
Strategies for Closing the Gap

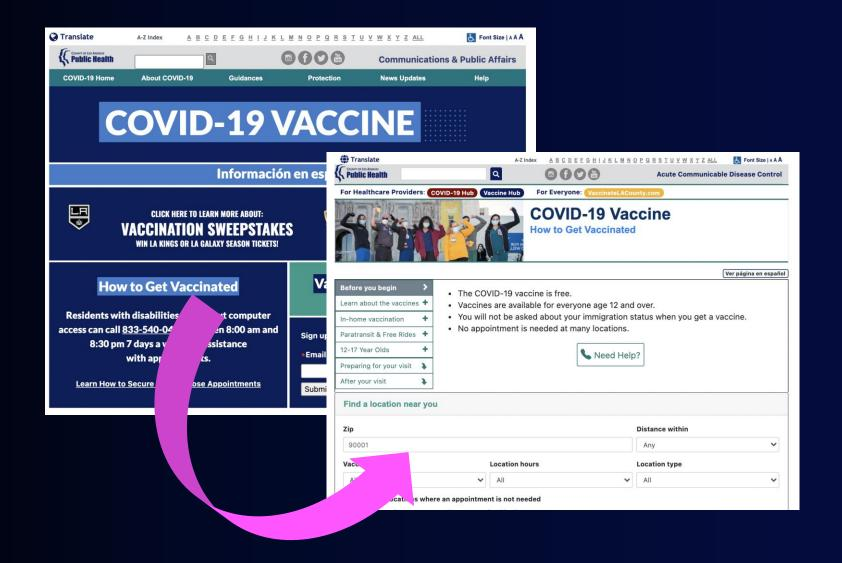
- Improving Access to Vaccines
 - Taking vaccines to where people are
 - Walk-ins with few verification requirements
 - Partnering with trusted providers (on-boarding local physicians/clinics)
- Building Confidence in Vaccines
 - Providing linguistically/culturally accurate information
 - Supporting trusted messengers (CHWs, FBOs, CBO's)
 - Transparency with data

Vaccination sites in LAC



Mobile Vaccination Units in LAC







Building Vaccine Confidence

- Vaccine Town Halls
- Partnerships with more than 125 FBOs
- Community Health Worker Outreach Initiative
- Thank You Gifts
- Siting at schools and parks

Preparing for June 15

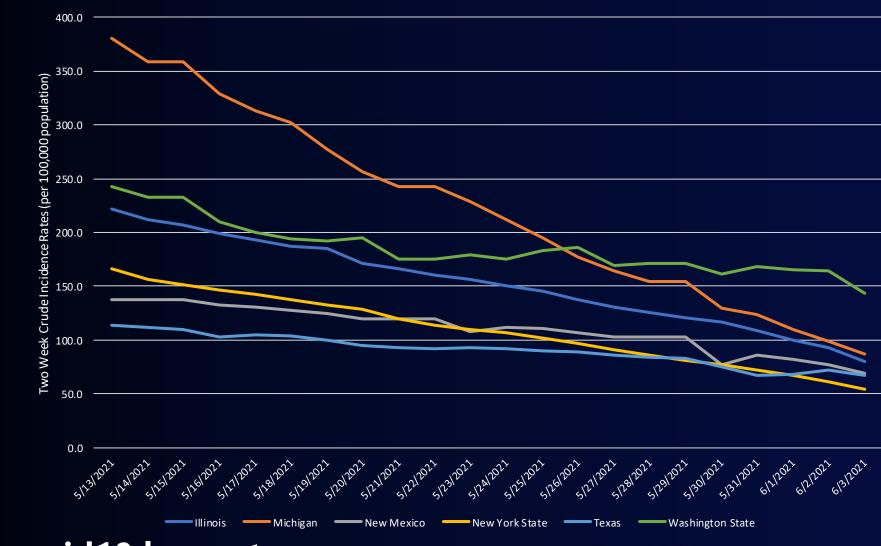
- Elimination of most distancing and capacity limits and relaxed masking requirements
- Cal/OSHA modifications to the COVID prevention standards
- Exceptions: schools, childcare, camps, healthcare facilities, high-risk congregate settings, indoor mega events, public transit
- Public Health best practice guidance for sectors

Cal/OSHA Workplace Standards Changes Through July 31st

Face Coverings	Indoors: All workers must be masked regardless of vaccination status • except when alone or when all persons in a room are fully vaccinated and asymptomatic
	Outdoors: All asymptomatic workers who are six feet or more away from others can be unmasked regardless of vaccination status • except at mega events (>10,000 attendees)
Physical Distancing	Not required indoors and outdoors if employers provide respirators (e.g. N95 masks) to unvaccinated employees except during outbreaks
Workplace Exclusion	Fully vaccinated workers who do not have symptoms can go to work even after a close contact with a person infected with COVID-19



Two Week Crude Incidence Rates of COVID-19 Cases by Selected Region, May 13, 2021 to June 3, 2021





What can each of us do to get ready?

- ★ Get vaccinated if eligible
- Review best practice guidance for businesses
- Adhere to safety measures for specific activities and sectors (e.g., schools, daycare centers, camps, healthcare facilities, high risk congregate living facilities, mega events, public transit)